

# SHared automation Operating models for Worldwide adoption SHOW

**Grant Agreement Number: 875530** 

D14.1: SHOW Project Management Plan, Quality Assurance and Risk Assessment Plan



# Legal Disclaimer

The information in this document is provided "as is", and no guarantee or warranty is given that the information is fit for any particular purpose. The above-referenced consortium members shall have no liability to third parties for damages of any kind including without limitation direct, special, indirect, or consequential damages that may result from the use of these materials subject to any liability which is mandatory due to applicable law. © 2020 by SHOW Consortium.

This report is subject to a disclaimer and copyright. This report has been carried out under a contract awarded by the European Commission, contract number: 875530. The content of this publication is the sole responsibility of the SHOW project.

# **Executive Summary**

This document, standing for *D14.1:* SHOW Project Management Plan, Quality Assurance & Risk Assessment Plan outlines the project vision, aim, objectives, KPI's, key innovation and expected impacts, the internal governance procedures of the SHOW project, including detailed activities scheduling, allocation of responsibilities among Partners, Deliverables and Milestones planning, full definition of governance scheme layers with activities and roles assigned to each, addressing also the project Advisory Board and its liaison to the project.

It also includes the Quality Assurance Plan and relevant quality conforming processes defined for the project, with definition of the Quality Control Board (QCB) and responsibilities assigned respectively.

It finally encompasses the methodology for the risk assessment strategy (on project level) against which the annual project risk assessments will be performed.

# **Document Control Sheet**

Start date of project:	01 January 2020		
Duration:	48 months		
SHOW Del. ID & Title:	Deliverable 14.1: SHOW Project Management		
	Plan, Quality Assurance & Risk Assessment Plan		
Dissemination level:	PU		
Work package:	WP14		
Relevant Activities:	A14.1: Administrative, financial and strategic		
	management - UITP		
	A14.2: Technical and Innovation project		
	management - CERTH/HIT		
	A14.3: Quality & Risk Management – ERTICO		
Lead authors:	Guido Di Pasquale (UITP)		
Other authors involved:	Maria Gkemou, Evangelos Bekiaris		
	(CERTH/HIT), Nikolaos Tsampieris (ERTICO)		
Internal Reviewers:	Project Management Team		
External Reviewers:	-		
Due submission date:	31/03/2020 (M3)		
Actual submission date:	31/03/2020 (M3)		
Status:	FINAL		
File Name:	SHOW D14.1_Project Management		
	Plan_v2.1_SUBMITTED		

# **Document Revision History**

Version	Date	Reason	Editor
0.1	05/02/2020	Table of Contents for feedback.	Guido Di Pasquale (UITP)
0.2	20/02/2020	First draft	Guido Di Pasquale (UITP)
0.3	01/03/2020	Contribution and review	Maria Gkemou, Evangelos Bekiaris (CERTH/HIT)
0.4	07/03/2020	Additional contribution and review	Guido Di Pasquale (UITP)
0.5	10/03/2020	Additional contribution and review	Nikolaos Tsampieris (ERTICO)
0.6	20/03/2020	Consolidated draft	Guido Di Pasquale (UITP)
1.0	23/03/2020	Version sent for internal peer review by management team	Guido Di Pasquale (UITP)
2.0	31/03/2020	Final version edited and sent for submission.	Guido Di Pasquale (UITP) Maria Gkemou, Evangelos Bekiaris (CERTH/HIT)
2.1	22/04/20	Final version after the request for revision by EC.	Guido Di Pasquale (UITP), Maria Gkemou (CERTH/HIT), Nikolaos Tsampieris (ERTICO)

# **Table of Contents**

Ε	хе	cutiv	e Su	ımmary	3
Т	abl	le of	Con	tents	5
L	ist	of T	ables	5	8
L	ist	of F	gure	s	9
A	bb	revia	ation	List	10
1		Intro	oduc	tion	12
	1.	1	Pur	pose and structure of the document	12
	1.	2	Inte	nded audience	13
	1.	3	Inte	rrelations	13
2		Abc	ut th	e SHOW Project	14
	2.	1	Visi	on	14
	2.	2	Obje	ectives and KPIs	14
	2.	3	Key	Innovation	16
	2.	4	Ехр	ected impact	18
3		Pro	ect f	eatures and work plan	25
	3.	1	Gra	nt Agreement	25
	3.	2	Sub	projects and Work Packages	25
4		Cor	sorti	um governance	30
	4.	1	SHO	DW Governance scheme	30
	4.	2	The	Consortium.	31
	4.	3	Con	sortium bodies	33
		4.3.	1	The Partner Board (PB)	33
		4.3.	2	The Project Core Group (PCG)	34
		4.3.	3	The Project Management Team (PMT)	35
		4.3.	4	The Project Demonstration Board (PDB)	35
		4.3.	5	The Quality Control Board (PCB)	36
		4.3.	6	The Ethics Board (EB)	37
		4.3.	7	The Advisory Board (AB)	38
		4.3.	8	Other Bodies	39
5		Key	proj	ect management processes	40
	5.	1	Intro	oduction	40

	5.2	Dec	ision process and conflict resolution	. 40
	5.3	Acti	vity and Resource Management	. 41
	5.4	Pro	cess for initiation / planning of WPs and tasks	. 41
	5.5	Pro	cess for WPs and tasks performance	. 42
	5.6	Con	nmunication tools and mechanisms	. 42
	5.7	Proj	ect meetings	. 45
	5.8	Rep	orting processes	. 47
	5.8.	1	Internal Report	. 47
	5.8.	2	Periodic Reports	. 49
	5.8.	3	Amendments	. 51
	5.9	Cor	rective and preventive actions	. 51
6	Qua	ality a	assurance processes and principles	. 52
	6.1	Qua	lity policy	. 52
	6.2	Qua	lity System Review	. 52
	6.3	Deli	verables preparation guidelines	. 53
	6.3.	1	Deliverable type and confidentiality levels	. 53
	6.3.	2	File naming convention	. 54
	6.3.	3	Deliverables format & layout	. 54
	6.4	Deli	verables quality review and roles	. 56
	6.4.	1	The Quality Manager & his responsibilities	. 56
	6.4.	2	Peer Review by internal experts	. 57
	6.4.	3	Peer Review by external experts	. 57
	6.4.	4	Review to be conducted by the Technical Management team	. 58
	6.4.	5	Review by the Project Coordinator and submission	. 58
	6.5	Deli	verable peer review process	. 58
	6.6	Mor	nitoring and List of Deliverable Reviewers	. 59
	6.7	Con	nmon s/w and tools	. 59
7.	Proj	ject F	Risk Management	. 61
8.	Cor	clus	ions	. 63
R	eferen	ces		. 64
Δι	nnendi	x I _	Deliverable template	65

Appendix II - Deliverables list, delivery month and assigned peer reviewers	83
Appendix III - Critical risks and mitigation actions	95
Appendix IV – Internal Reports template	96
Appendix V – Consolidated Peer Review template	98
Appendix VI – Meeting agenda template	. 102
Appendix VII – Meeting minutes template	. 105
Appendix VIII: Request for Corrective Action	. 108
Appendix IX: Decision on Corrective Action request	. 110

# **List of Tables**

Table 1: SHOW Objectives, KAIs and KPIs	15
Table 2: Expected impacts as reflected in DR-ART-04-2019 vs SHOW	18
Table 3: SHOW KPIs and their success target	22
Table 4: Grant Agreement overview.	25
Table 5: SHOW Work Packages (WPs) and WP leaders	26
Table 6: The Consortium	31
Table 7: The Project demo Executive Boards (of Mega and Satellite sites)	35
Table 8: Meetings frequency, goal and participants per consortium body	46
Table 9: Indicative table for deviation/amendment requests	51
Table 10: Deliverable type references.	53
Table 11: Deliverable Confidentiality Level References	53
Table 12: Deliverable file naming convention	54
Table 13: Risks at project level	61

# **List of Figures**

Figure 1: SHOW PERT chart	26
Figure 2: SHOW Gantt scheme.	28
Figure 3: SHOW Demonstration Plan.	29
Figure 4: SHOW Demonstration Sites.	29
Figure 5: SHOW Project Management structure	30
Figure 6: CooperationTool for SHOW document sharing	43
Figure 7: CooperationTool for management of SHOW meetings	44
Figure 8: CooperationTool for financial reporting	49

# **Abbreviation List**

Abbreviation	Definition	
5G	Fifth generation of wireless communications technologies	
AaaS	Automation as a Service	
AB	Advisory Board	
AGE	AGE Platform Europe	
Al	Artificial Intelligence	
ALICE	Alliance for Logistics Innovation through Collaboration in Europe	
API	Application Programming Interface	
ARTS	Automated Rapid Transport System	
AV	Autonomous Vehicle	
CA	Consortium Agreement	
CCAV	Cooperative Connected Automated Vehicles	
CEO	Chief Executive Officer	
C-ITS	Cooperative Intelligent Transport Systems	
CLEPA	European Association of Automotive Suppliers	
CO <sub>2</sub>	Carbon Dioxide	
CT	Cooperation Tool	
DL	Deliverable Leader	
DoA	Description of Action	
DPIA	Data Privacy Impact Assessment	
DPM	Data Management Plan	
DPO	Data Protection Officer	
DRT	Demand Responsive Transport	
DSS	Decision Support System	
EARPA	European Automotive Research Partners Association	
EASME	Executive Agency for Small and Medium-sized Enterprises	
EB	Ethics Board	
EC	European Commission	
ECE	Economic Commission for Europe	
ECF	European Cyclists' Federation	
ECTRI	European Conference of Transport Research Institutes	
EDF	European Disability Forum	
ERTRAC	European Road Transport Research Advisory Council	
EU	European Union	
EV	Electric Vehicles	
FMEA	Failure Mode and Effects Analysis	
GA	Grant Agreement	
GDPR	General Data Protection Regulation	
HMI	Human-Machine Interaction	
IoT	Internet of Things	
IPR	Intellectual Property Rights	
IT	Information Technology	
ITF	International Transport Forum	
ITS	Intelligent Transport Systems	
JRC	Joint Research Centre	
Km	Kilometre	
KPIs	Key Performance Indicators	
L	Level	
LaaS	Logistics as a Service	
LoS	Letter of Support	
MaaS	Mobility as a Service	
MoU	Memorandum of Understanding	

D14.1: SHOW Project Management Plan, Quality Assurance & Risk Assessment Plan

NDA NOECD COMMITTEE OF THE PC FORD FORD FORD FORD FORD FORD FORD FORD	Non Applicable Non-Disclosure Agreement Organisation for Economic Co-operation and Development Original Equipment Manufacturer Open Research Data Pilot Partner Board Project Coordinator Project Core Group Project Demonstration Board Project evaluation and review technique	
NDA NOECD COMM COMM COMM COMM COMM COMM COMM CO	Non-Disclosure Agreement Organisation for Economic Co-operation and Development Original Equipment Manufacturer Open Research Data Pilot Partner Board Project Coordinator Project Core Group Project Demonstration Board	
OECD COEM COEM COEM COEM COEM COEM COEM COEM	Organisation for Economic Co-operation and Development Original Equipment Manufacturer Open Research Data Pilot Partner Board Project Coordinator Project Core Group Project Demonstration Board	
OEM CONTROL OF CONTROL	Original Equipment Manufacturer Open Research Data Pilot Partner Board Project Coordinator Project Core Group Project Demonstration Board	
ORDP C PB F PC F PCG F PDB F PERT F	Open Research Data Pilot Partner Board Project Coordinator Project Core Group Project Demonstration Board	
PB F PC F PCG F PDB F PERT F	Partner Board Project Coordinator Project Core Group Project Demonstration Board	
PCG F PDB F PERT F	Project Core Group Project Demonstration Board	
PDB F PERT F	Project Demonstration Board	
PDB F PERT F	Project Demonstration Board	
	Project evaluation and review technique	
PMT F	Project Management Team	
PO F	Project Officer	
POPD F	Protection Of Personal Data	
PPP F	Public Private Partnership	
PRM F	Person with Reduced Mobility	
PRT F	Personal Rapid Transit	
PT F	Public Transport	
PTA F	Public transport authorities	
PTD F	Prior to Delivery	
PTO F	Public transport operators	
QM C	Quality Manager	
QCB C	Quality Control Board	
QMR C	Quarterly Management Reports	
QoS	Quality of Service	
	Reporting Period	
SAE	Society of Automotive Engineers	
	Software development kit	
SME S	Small Medium Enterprise	
	State-of-Art	
	Subproject	
	Sustainable Urban Logistics Plans	
	Sustainable Urban Mobility Plans	
	Traffic Management Centre	
	Use Case	
	Vulnerable Road Users	
	Work Breakdown Structure	
	Work Package	
WPL V	Work Package Leader	

## 1 Introduction

#### 1.1 Purpose and structure of the document

This Deliverable defines the project governance, roles, responsibilities and processes in SHOW Consortium and describes different protocols and standards that will ensure the efficient workflow and communication amongst its participants.

Being a large project with a set of diverse experts from different fields and backgrounds, a core principle guiding internal processes is open participation and flexibility. Transparency about the project status is an additional principle that the project partners are committed to.

In order to ensure an efficient and timely implementation of the planned activities of SHOW's multidisciplinary team, we have defined and agreed in certain communication mechanisms and procedures, which will enhance the management and coordination of the project.

In addition to this deliverable, the project is also guided by important reference documents, which define the contractual objectives, the work plan and the operational procedures of the SHOW project. These documents are as follows:

- The SHOW Grant Agreement including its Annex I (Description of Action), Annex II (Estimated budget for the action), Annex 3 (Accession Forms), Annex 4 (Model for the financial statements), Annex 5 Model for the certificate on the financial statements and Annex 6 (Model for the certificate on the methodology)
- The Consortium Agreement (CA) as signed by all beneficiaries.
- Guidance documents provided by the European Commission, i.e.: Annotated Model Grant Agreement.

To sum up, the objectives of this Deliverable are the following ones:

- To define the procedures and standards to be used in the SHOW project.
- To specify the management structure and key roles and responsibilities.
- To demonstrate how the project will be carried out, measured, monitored, accounted for and safeguarded during the project.

This deliverable is structured as follows. Chapter 1 of the deliverable introduces the purpose of the document, the intended audience and the interrelations, Chapter 2 introduces the essential info about the SHOW project (vision, aim, objectives, key innovation and expected impacts), Chapter 3 provides the key project features and work plan, Chapter 4 elaborates on the project governance (layers, bodies and roles), Chapter 5 details the key project management processes, Chapter 6 the quality assurance policy and processes of the project, addressing also the Deliverables peer review process and Chapter 7 the risk management approach of the project.

**Appendix I** provides the SHOW Deliverable template, **Appendix II** provides the peer review plan for the Deliverables, **Appendix III** the form for the risk assessment process of the project, Appendix IV the internal reports template, **Appendix V**, the consolidated peer review template, **Appendix VI** the meeting agenda template, in **Appendix VIII** the project meeting minutes template is provided and in the last two Appendices, the forms for issuing request and decision on request for Corrective Actions are provided.

#### 1.2 Intended audience

The main target group for this Deliverable is the Consortium partners themselves as this document defines the project internal processes for securing smooth overall management and internal communication performance. It serves as a reference document for all project team members and may be especially helpful for individuals or organizations joining in the project at a later stage. Each project beneficiary must ensure that every project team member is aware of the provisions of this document.

#### 1.3 Interrelations

The current Deliverable is cross-cutting to the whole project workplan, as the activities described herein are referring to horizontal governance principles and mechanisms.

# 2 About the SHOW Project

The project 'SHared automation Operating models for Worldwide adoption' (SHOW) aims to support the migration path towards affective and persuasive sustainable urban transport, through technical solutions, business models and priority scenarios for impact assessment, by deploying shared, connected, cooperative, electrified fleets of autonomous vehicles in coordinated Public Transport, Demand Responsive Transport, Mobility as a Service and Logistics as a Service operational chains in real-life urban demonstrations in 5 Mega, 6 Satellite and 3 Follower Pilots taking place in 20 cities across Europe.

By deploying a fleet of at least 74 L4/L5 Autonomous Vehicles (AVs) of all types (buses, shuttles, pods, robo-taxis, automated cars connected with MaaS and cargo vehicles) and for all transport operators (passengers, cargo and mixed transport) in both dedicated lanes and mixed traffic, connected to a wide range of supporting infrastructure (5G, G5, IoT, etc.) and operating under traffic speeds ranging from 18 to over 50km/h, it aims to satisfy 7 UCs families and 22 single UCs; that together cover all urban automated mobility needs and wants of the stakeholders (i.e. as reported within SPACE initiative and in ERTRAC roadmap).

Project pilots will last for 24 months, with real service seamless operation in each pilot site lasting at least 12 months and will transport with AV fleets over 1,500,000 passengers and 350,000 units of goods.

Being the bigger and more holistic ever real life Cooperative Connected Automated Vehicle (CCAV) urban demonstration initiative, it is user led (by UITP) and realised by a Consortium of 69 Partners, 6 third parties and with the additional support of 60 stakeholders (connected through Letter of Support, including major stakeholder Associations) and twinning actions with 11 organisations the US, Japan, South Korea, Australia, China, Taiwan and Singapore.

#### 2.1 Vision

**SHOW vision** is to support the deployment of shared connected and electrified automation in urban transport chains through demonstration of real-life scenarios to promote seamless and safe sustainable mobility.

**SHOW project aims** to support the migration path towards affective and persuasive sustainable urban transport through technical solutions, business models and priority scenarios for impact assessment, by deploying shared, connected, electrified fleets of autonomous vehicles in coordinated Public Transport (PT), Demand Responsive Transport (DRT), Mobility as a Service (MaaS) and Logistics as a Service (LaaS) operational chains in real-life urban demonstrations all across Europe.

## 2.2 Objectives and KPIs

SHOW objectives and related Key Achievement Indicators (KAIs) and Key Performance Indicators (KPIs) are described in Table 1. The definition of (so far) defined KPIs (that will however revisited during the project) are reported in Table 3.

Table 1: SHOW Objectives, KAIs and KPIs.

No.	Objective description	Key Achievement Indicators	Key Performance Indicators
1	To identify and specify priority urban automated mobility Use Cases (UCs) that guarantee high user acceptance, true user demand and cost-efficiency under realistic operation conditions; respecting the legal, operational and ethical limitations Subproject (SP)1	7 UCs families, 23 single UCs to work upon, each covered in at least one pilot site; all meeting local stakeholder interest and acceptance.	KPI1, KPI2
2	To identify novel business roles and develop innovative business models and exploitable products/services for sustainable automated fleet operations in urban and peri-urban environments. – SPs1 & 4	At least 7 existing (best practices) or novel AV deployment business models to be fully defined, including at least 2 new business roles; 5 models fully tested across the pilot sites.	KPI14, KPI15, KPI22, KPI23, KPI24
3	To develop an open, modular and inclusive system architecture and the enabling tools for it; that supports all UCs and allows for cross-site, cross-vehicle and cross-operators data collection, analysis and meta services realisation. – SP2	Agreed System Architecture framework, able to be instantiated in each pilot site. SHOW Dashboard, big data collection platform and data management portal; able to collect and analyse all pilot site data. Big data analysis and Al algorithms leading to at least 5 Al new metadata services (on fleet operation or vehicle performance). Services Marketplace able to provide all operational, energy management and dynamic personalized services required at each site.	Enabling/supporting all
4	To improve the necessary functionalities to all vehicle types (shuttles and pods, buses and cars) to allow the demonstration UCs to be realized, taking into account the local physical and digital infrastructure (5G, G5,), weather and traffic conditions, improving their energy efficiency and safeguarding the safety of vulnerable and nonconnected traffic participants through appropriated interfaces. — SP2	Fleet of over 70 EVs of all types (bus, shuttles, pods, cars), able to support the pilot sites according to the relevant UCs of WP1 and operational/business scenarios of WP2 in a safe, secure and Legal/ethical manner and all required enabling infrastructure available at each site.	KPI9 & KPI10 for energy consumption, enabling/ supporting all; with emphasis on safety (KPI5) and usability (KPI4)

D14.1: SHOW Project Management Plan, Quality Assurance & Risk Assessment Plan

No.	Objective description	Key Achievement Indicators	Key Performance Indicators
5	To deploy demonstration fleets, infrastructure elements and connected services (DRT, MaaS, LaaS, etc.) to realise and validate seamless, personalized and shared electric Cooperative Connected Automated Vehicle (CCAV) services for all travellers in real urban and peri-urban traffic environments across Europe and, through a vast international collaboration at global level. – SP3	14 project sites (5 Mega, 6 Satellite, 3 Follower), with 20 connected cities; transporting around 1500000 citizens and 350000 tons of goods by AV fleets.	KPI3
6	To assess the impact at city level of shared automated cooperative and electric fleets through holistic impact assessment. – SP3	Able through WP12 pilot gathered objective and subjective data and WP10 Pilot simulations to estimate all above impacts at Pilot (micro) and city (macro) level.	KPI4, 5, 6, 7, 8, 9, 10, 11, 12 & 13
7	To transfer the outcomes through proof of alternative operational schemes and business models to replication sites across Europe and beyond. – SPs3&4	At least 10 more Follower sites and 15 replication schemes across various project sites/cities; 3 of which with extra European sites. At least 5 successful business models recognized and their bankable versions for at least the project 5 Mega sites.	KPI16, KPI17, KPI20
8	To support evidence based deployment of urban traffic automation, through replication guidelines, road-mapping, reskilling and training schemes for the future workforce, input to certification and standardization actions and policy recommendations. – SP4	At least 20 replication guidelines and 3 training courses for AV fleet operation and control staff. At least 100 operators trained at Pilot sites. Proposed Roadmap adopted explicitly by at least 5 relevant user, industry or city/operator Associations and 5 National Ministries of Transport.	KPI18, KPI19, KPI20

# 2.3 Key Innovation

SHOW encompasses a high number of novelties but its **key innovation is its holistic and integrated approach**, as it:

- Brings automated operation to all levels of city mobility from fixed route PT to DRT, connected MaaS and LaaS.
- Supports all urban traffic environments, from dense city traffic to remote peri-urban areas and neighborhoods, specific environments (University campus, hospital

- areas, business districts, cargo depot, link to key multimodal hubs as airport or rail station...).
- Takes into account the needs and wants of all citizens (around 1,5 millions of citizens in 20 cities and 13 countries being transported by AVs of all kinds during its demonstrations), with specific consideration and demonstrations for specific user clusters, such as tourists, commuters, the elderly, PRM, students, children.
- Encompasses all different vehicle types (autonomous buses, shuttles, robo-taxis, cars, cargo vehicles, etc.).
- Develops, applies and validates alternative business models for automated urban transport sustainability, resulting to optimal models per city and application – service type.
- Develops an open and modular architecture and tools that allow data collection across 14 European and 11 potential extra European sites; thus offering a unique data repository for big data analytics and metadata services development as well as for future data analyses for research purposes.
- Develops a 5G control tower concept and system for teleoperation and supervision with the aim to safely remove the operator from the vehicle to a remote operator in a control tower.
- Develops Al algorithms and advances services for prediction of demand for CCAV
  while accounting for uncertainty in the predictions (i.e. how confident the models
  are), multi-output machine learning models for spatio-temporally correlated
  movements and interfacing with demand-responsive optimisation of supply.
- Develops innovative energy management schemes allowing modelling & maximizing automated fleets abilities.
- By supporting multi-operators, multi vehicle types, multi UCs big Pilots in resolves key interoperability issues and results in recommendations for relevant operational, legal and standardization actions.
- Enhances the traveller experience (both of automated fleet passengers and the
  rest non-connected-traffic participants) by developing, applying and assessing
  technologies and measures to enhance mutual conspiquity and the actual and
  perceived level of travellers' safety and security.
- Develops a comprehensive simulation framework and uses a set of tools to assess (a priori and a posteriori) the impacts of automated transport services deployment in cities.
- Develops a comprehensive impact assessment framework and quantified connected KPI's to assess the impact of mass automated services deployment in cities, in terms of safety, citizen acceptance, traffic efficiency, energy efficiency, cost efficiency, etc.
- Provides structured replication models for cities to follow and a DSS tool to select the best measures for them.
- Engages all the ecosystem community across Europe (vehicle OEMs and their suppliers, infrastructure operators, transport service operators, cities and regions, governments and authorities, research performers, citizen representing associations) at each pilot site level and cumulatively within the project in a unique effort to bring sustainable urban mobility through automation from a dream to a living reality.

#### 2.4 Expected impact

SHOW is expected to be a Game Changer in the path of urban mobility automation. This is to be achieved through:

- a) Becoming the bigger ever showcase and living lab for AV fleets by transporting over 1500000 people and 350000 containers of goods through a combined AV fleet of over 70 vehicles (bus, shuttle, pod, car) in 20 cities across Europe.
- b) Setting the relevant Industrial standard, by enrolling the vast majority of AVs OEMs and operators (13 in total) in a single project and in many case in the same Pilot site (i.e. Transdev and KEOLIS in French and Swedish sites); thus resulting in a commonly accepted open system Architecture, widely adopted standardisation and policy recommendations and de facto proven interoperability protocols.
- c) Involving the full value chain of autonomous PT mobility services throughout the project and in each of its Pilot sites. Thus, 13 OEMs and operators liaise with 5 tier 1 and Telco providers, 10 local authorities, 6 value added services industries and 7 SMEs, as well as 23 Research and Academia representatives (reflecting the highly innovative nature of the issue). Also, each Pilot site constitutes a PPP integrating one or more OEMs and operators with the local society (municipalities and other authorities) including all key actors of the value chain (as full partners, associate partners, sub-contractors or through LoS).
- d) Being truly Europewide. With 5 Mega Pilots, 6 Satellite Pilots and 3 Followers (14 in total) all geographical areas, city sizes, weather conditions, socioeconomic and cultural issues are covered. Local differences will be met by specific UCs adaptation, varying technologies (i.e. C-ITS or 5G enabled) and different business models.

The project is expected to have a relevant impact at different levels as set by the Call DR-ART-04-2019 and described in the following table. The impact assessment of the project will be held in WP13: Impact assessment.

Table 2: Expected impacts as reflected in DR-ART-04-2019 vs SHOW.

**Expected Impact:** Proposals will test the overall mobility impact, in particular, how shared mobility solutions using connected and cooperative automated vehicles can contribute to a more sustainable, inclusive, and safe mobility system and help residents of a city/region (in particular less mobile persons, elderly and children) to increase mobility and improve urban freight transport efficiency.

SHOW tests coordinated shared mobility chains across its sites. It includes in its Pilots automated PT (buses and metros), automated shuttles for DRT services and automated MaaS fleets for passenger transport; as well as AVs for pure cargo delivery and for mixed passenger/ cargo transport; at different times of day and concurrently -using different vehicle compartments. Especially, the UC3 of SHOW on "seamless autonomous transport chains of Automated PT, PRT, MaaS and LaaS" covers fully and in a very innovative way the Call aim. Services tested are sustainable, since they are applied under specifically designed or adapted business models (from WP2) and constitute part of wider local urban mobility automation initiatives and schemes; with guaranteed reserved funds and agreed stakeholder timeframes. Operations in planned demonstrations are safe as vehicles' robust performance is validated and guaranteed either by their OEMs or at the JRC AVs proving grounds before being commissioned for demonstrations. Furthermore, since over 90% of accidents are due to drivers errors; the extended use of AVs is expected to enhance traffic safety in cities of tomorrow. Dieter Zetsche CEO of Daimler AG stated that "1 Million lives will be saved each year with AV. Today we have 1 accident each 100000 Km. AVswill reduce it to 1 each 10 millions km." Still, although up to date, no accident involving an AV shuttle of the Consortium OEM's and Operators has occurred despite the millions of Km driven, when the speed and the complexity of the traffic context enhance, AVs may introduce new types of accidents. The pilot demonstrations may provide hinges on that through reported incidents and conflicts, that can be projected within WP10 simulation. VRU's safety impacts are included and will be also assessed in SHOW, measuring their situational awareness with respect to AVs (do they see them? How and in which timeframe do they react? Do they understand the warning provided to them and is it correct what they understand vs what it was intended for them to understand?). Still, so far there is no relevant baseline existing. What is available is assumption based (i.e. from CoExist project) or it is applied for a totally different context (i.e. for visibility of firebrigade vehicles). The available findings, also those coming from the on-going AVENUE - will be studied in depth for their relevance and if found applicable will be used as baseline for our studies. **Secure services are also promoted**, with due emphasis in cybersecurity (A4.4), as well as by supporting the operation of AVs through remote supervision (UC 1.8 of SHOW); in most cases properly integrated within the city TMC (UC1.6 of SHOW); with interaction to all city authorities (police, fire brigade, ambulance, etc.). Also the perceived notion of security will be tested, having SAE L4/L5 vehicles in Copenhagen and Brainport Pilot sites operating with a redundant driver on board; to assess the subsequent behaviour and acceptance changes.

KPI's & their targets: KPI.1; KPI.2; KPI.3; KPI.4; KPI.5; KPI.6; KPI.7

Actions to reach target: Deployment of SHOW UCs in 20 cities Europe-wide across 5 Mega, 6 Satellite and 3 Follower Pilots (further extended through aligning with more self-financed Follower sites/ cities in the project). Pilot sites integration to last 24 months; including at least 12 months real life seamless service operation.

Obstacles/barriers to achieve impact & Mitigation actions: Regulatory barriers: Operation in some areas or at higher speed might not be allowed due to existing or emerging legislation. - Mitigation: Demonstrate non-legal functions operations in other sites (where it is legal) or through out-of-road demos and reduce the actual operation to the legal constraints. The fact that 5 Ministries have provided explicit support (by LoS) reduces this risk.; Operation & policy barriers: Local communities may changes policies and priorities (i.e. new mayor and city council), reducing local Pilot support and contributing budgets and delaying or cancelling necessary procurement activities. - Mitigation: The existence of multiple sites (and even cities within Mega sites) fits also this purpose; in case delays or cancellations are met in one city/ site, other cities/ sites may bridge the gap with transfer of funding; Technical barriers: Difficulties in achieving the required functions to support all prioritised SHOW UCs. - Mitigation: With 7 UC families and 22 single innovative UCs, even if some may not succeed fully, the project's impact will be enormous.

**Expected impact:** Proposed actions will help to reduce the total number of passenger cars and goods km in cities, overall CO<sub>2</sub> and air pollutant emissions and energy consumption.

As the number of cars in cities represents an urgent problem, the operation of automated cars in fleets as service (MaaS) could be an alternative to car-ownership and thus a measure to reduce the number of cars in cities without reducing the accessibility – a clear contribution to SUMP objectives. Studies like the OECD/ITF "Lisbon Study" clearly show the potential. In the recent study of McKinsey, about half of the expected benefits of automated cars come from the real estate sector through reclaiming space by "use it - don't own it". On vehicle level, predictive speed profiling and predictive route management will reduce energy consumption (for pure-electric vehicles) and emissions (for conventional and hybrid vehicles) significantly. With the technology introduced, we are aiming at a reduction of 15% in terms of energy consumption reduction and 10% in emissions, respectively. Though there is no stable baseline research for the energy reduction on vehicle level, initial findings from CM2 Trikala Pilot imply (when adding the assumption of existence of baseline scenarios with conventional diesel vehicle that did not exist in reality though) an energy consumption reduction of approximately 35%. On city level, the overall number of vehicles on the roads will be remarkably reduced thanks to intelligent combination of smart PT solutions (conventional PT assisted by first-mile and last-mile mobility solutions realized through autonomous shuttles) and with individual mobility offering, by autonomous car sharing services. For example, the total number of passengers transported during the AVs demonstration in Trikala for CM2 was 12,138, with an average of 8.15 passengers per route. This indicates around 75% occupancy rate for the vehicle, as its capacity is 11 passengers (6 seated, 4 standing, 1 wheelchair user). In parallel, SocialCar project proved that using the RIDEMYROUTE app (the carpooling application developed by the project) carpooling will increase from 9% up to 19%, commuting trips would be reduced from 10% (in Zagreb) to 45% (in Edinburgh) and PT users would increase from 7% (in Zagreb) to 35% (in Brussels). This impacts global energy demands in many ways: Less vehicles on the roads means less traffic jams, thus improved traffic flow and less stop/go maneuvers which are energyconsuming and emission-relevant.; Less vehicles on the road means less vehicles to be produced, thus less energy used for vehicle production. According to SocialCar project results, carpooling has resulted in a CO2 emissions reduction and a fuel consumption decrease from 12,5% (in Brussels) to 50% (in Zagreb). In addition, results from the analysis of 4 different level-of-use scenarios (see below) in 6 municipalities of West Corso Francia showed that the overall emissions could be reduced from 1.1% up to 8.6% with 2 persons per carpool trip and from 1.9% up to 15.2% with 3 persons per carpool trip. The Annual carkm saved (in millions) could be from 2.82 up to 22.60, with 2 persons per carpool trip, and from 4.97 up to 39.80 with 3 persons per carpool trip. Car sharing, compared to individual vehicle ownership, means more effective utilization of the vehicle, thus less battery leakage and increased battery lifetime. There is not yet a stable baseline for PT quality-of-service (QoS) enhancement; the assessment is done based on a global model representing the current share of different vehicle types in the city which is then compared to a variety of alternative scenarios for smart transportation solutions. Depending on the mobility needs of the citizens, several solutions might be found which increase the QoS while maintaining the number of PT units, or which in turn maintain the present QoS with less PT units. For example, the estimates of STIB (50k passengers from 2020 to 2023 during the SHOW project) is actually in line with their first results of their first test launched in June 2019. In Trikala CM2 service, though again there was no direct measurement for the PT QoS enhancement per se, still the findings revealed that 9 out of 10 users (91%) thought it would be useful to implement the ARTS (Automated Rapid Transport System) service on a permanent basis in the City. Users rated the ARTS usefulness as more than Good (the weighted average of responses was 4.29 in a 1-5 Scale), while they rated the comfort in terms of seat availability, crowding, temperature and outside view as Good (weighted average was 3.95). The information provision was rated as almost Good (weighted average was 3.86). The respondents' satisfaction as regards the jerks, namely the harsh accelerations or decelerations of the ARTS, was again rated as almost Good (weighted average of responses was 3.91), while their satisfaction from the frequency of decelerations (number of times that the vehicle had stopped, additionally to stops and traffic lights) was a bit lower, although positive (weighted average was 3.45). Their satisfaction from the level of service, in terms of waiting time and on-board time, and from the ARTS integration with other transport modes, was again rather Good (the weighted average of responses was 3.59 and 3.57 respectively). The use of less vehicles, less Km per vehicle and the fact that the used vehicle fleets are all electric will significantly reduce the overall CO2 and air pollution of the cities. Furthermore, the noise levels (especially in the low- and medium-speed range) will decrease heavily (up to 50%) in comparison to combustion engine vehicles; but even up to 30% in comparison to trams and trolleys that have noise inducing infrastructure. Tightly connected to that is heat reduction. Especially during summertime, buses are a source for heat for the city that adds to the climate warming effect and discomforts citizens. Electrified PT will greatly improve this. In addition, the optimisation of load factor and minimization of loading energy requirements of FURBOT (UNIGENOVA) cargo AVs and others in the SHOW pilots may reduce freight delivery energy requirements up to 40%.

KPI's & their targets: KPI.8; KPI.9; KPI.10; KPI.11; KPI.12; KPI.13

**Actions to reach target:** Data stemming from the Pilot sites, using the A4.1 system Architecture and A4.3 Dashboard. Analysis and extrapolation of data at city level through WP10 simulations. Fleets energy management efficiency enhancement through A6.4 tools.

Obstacles/barriers to achieve impact & Mitigation actions: Operation barriers: In spite of significant fleets and long Pilots durations, the Pilots will not have a measurable impact at city level. - Mitigation: Use of simulations (of WP10) to extrapolate the locally gathered data and user acceptance increase over time results from demonstrations (A13.5). However, in some smaller cities (i.e. Trikala) or specific areas (i.e. hospital/ University campuses) it can be expected to have a measurable impact in local traffic and CO<sub>2</sub>/ air pollution levels.; Maturity bias barriers: When fully applied and mature, the Piloted services are expected to

lead to modal shifts from passengers cars to PT or/and shared mobility means. However, this will not happen overnight and thus may not be reflected in Pilot gathered data. - *Mitigation*: The long duration of Pilots and the citizen familiriasation during the pre-Pilot period will allow such trends to surface even during the project.

**Expected impact:** They will improve market opportunities for SME's and new-entrants by addressing and developing innovative cross-sector business models.

SHOW aims to analyse existing and emerging best practice business models, as well as develop and apply novel ones at each of its Pilot sites (WP2). Even if the same model is applied in two cities, its relevant parameters, fee levels, stakeholder groups, etc. will differ. Also, new business roles (i.e. of AV services aggregator) and even game changing concepts (AaaS – Automation as a Service) are expected to emerge through project's work. The development of an open System Architecture and a supporting dashboard in WP4 will allow SMEs to get access to a rich set of data to realise their added value services. A whole WP (WP6) is devoted to exploring such opportunities and creating a Marketplace in the form of an open community, algorithms and tools to allow SMEs (primarily) and Industries to develop and deploy cross-side and pan-European services for AV fleets and autonomous urban mobility applications.

#### KPI's & their targets: KPI.14; KPI.15

Actions to reach target: Through the project's System Architecture and the SHOW dashboard, real service data will be aggregated across the sites. The big data and Al toolboxes of A5.2 will allow their metadata analyses. A big part of these data and tools will be open to third party service providers (mainly SMEs) to allow services creation. The project will organise, among others, 3 Hackathon and 3 Ideathons during its course; in order to inform and train the local site providers' communities (as well as relevant pan-European developer groups) on the emerging opportunities and guide them towards added value services requested by Pilot sites and other stakeholder communities. They'll be also allowed to be offered during SHOW pilots, under their developers' responsibility and conditions.

Obstacles/barriers to achieve impact & Mitigation actions: Legal and operational constraints: Both service operators and OEMs are not willing or even legally able to provide access to a series of data both for commercial interest and for security of service reasons. - Mitigation: Nevertheless, several data on O-D and routes, transported volumes, citizens' expectations and experience feedback, etc. will be made public through the project's marketplace; leading to many valuable data and metadata pools for third parties (mainly SMEs). Which data will be opened will be decided at the project's Data Management Plan (D14.3) on M6.

**Expected impact:** Actions will create strategic partnering opportunities between public agencies and the private sector for developing sustainable and scalable business models.

SHOW Pilots constitute already strategic Partnerships; involving in each one the local Municipality and/ or transport operator(s), the vehicle OEMs, local traffic infrastructure developers, service providing SMEs and Industries and local Integrators/ Research Performers. Thus, PPP collaborative schemes provide the governance and are de facto developed in each Pilot site. The role of IT infrastructure operators, is also an important business player (e.g. ERICSSON in Sweden, SIEMENS in Austria, T-Systems in Germany). Such business models will be proposed in WP2, tested at Pilots and evaluated in A16.3. Their transferability to other cities/ sites will be performed within A12.7. Furthermore, A17.2 is analysing the "urban dimension" - impact of the SHOW demonstrators on SUMP and explicit call 4-10 criteria and further potential by upscaling in Delphi method and cross-site comparisons. SUMP scenarios will present interaction between automation and framework setting in urban and regional (spatial) planning, street design, fiscal and legal framework.

KPI's & their targets: KPI.16; KPI.17

**Actions to reach target:** Relevant business models are instantiated per site in A2.3 and extended to followers in A12.7. Also, the developed services at each site will be correlated to current SUMP methodologies and city plans (in A17.2) and lead to specific recommendations for local synergies.

Obstacles/barriers to achieve impact & Mitigation actions: Lack of full ecosystem at local level: A city/ country may lack local OEMs, IT industries or other key stakeholders to fulfil the optimal strategic partnership; thus follow the best business model. - Mitigation:

The project brings cities and other authorities and operators from all across Europe with Europe-wide strategic players (AV OEMs and big AV fleet operators, Tier 1 suppliers, Telcos and other big IT industries); thus allowing those that lack appropriate local partnerships to formulate/ negotiate such with big players.

**Expected impact:** They will also support the accelerated deployment of electrified vehicles for shared automated mobility services and integrated strategies for a smart and multi-modal mobility system and urban development, including land use and ITS and infrastructure development.

SHOW will be a real thrust in AVs' deployment acceleration in Europe, since it will create through 20 connected cities from 13 countries 74 automated vehicles of all kinds and an estimated 1500000 transported passengers and 350000 cargo units - the critical mass and the reference cases across Europe. All its AV fleet constitutes of electric vehicles; the management operation and charging models being part of the project's Pilots. Multi-modal mobility is strongly facilitated by staring or ending Pilot journeys in major multimodal hubs (airports, train and metro stations), as well as by automating fleets of different characteristics in each Pilot site (busses, shuttles and people movers, private cars as MaaS fleets). Link to land use is performed within A17.2 and A17.3; linking to project's findings, business models and recommendations to local SUMP/ SULP, as well as elements of future SUMP/ SULP creation, in order to incorporate optimally automation related services in them. ITS infrastructure development plans are strongly supported by the SHOW Pilots, as all different automation enabling infrastructure types are used and comparatively tested in different or even within the same site (C-ITS, IoT, 4,5 to 5G, etc.); allowing to each city ecosystem to include in its business model the most appropriate for its infrastructure status and future development plans. The whole process will conclude in bankable exploitation and business plans per site, to be issued within WP16.

KPI's & their targets: KPI.18; KPI.19; KPI.20

Actions to reach target: Alternative ITS infrastructure solutions will be surveyed within WP8 and deployed at Pilot sites (in several multiple ones) depending on the part of the journey, as well as for comparison of performance and cost). Land use will be covered in A17.2 scenarios and correlated to local SUMP/ SULP. Both parameters will be related to the proposed/ assessed business models per site (WP2). Also, in A17.2, future deployment schemes of big fleet and infrastructures will be correlated to each site business plans, SUMP and SULP. Finally, relevant evidence-based correlations will be included in the DSS of A17.3.

Obstacles/barriers to achieve impact & Mitigation actions: Lack of enabling infrastructure: If a site has no plans to deploy 5G in the near future or C-ITS deployment scheme, it might be difficult to deploy AV fleets. - Mitigation: The project will couple sites with relevant Telco and infrastructure providers to find solutions through shared resources and PPP schemes, as well as novel business actors/models; such as outsourcing operations to an AaaS vendor. The local SME community will also be supported to make apps to promote accurate satellite based services and promote use of distributed sensor networks (IoT or others).

Already a large number of KPIs have been identified as listed in the following table. However, the full KPI's list will be revisited and enriched in deliverable *D9.2: Pilot experimental plans, KPIs definition & impact assessment framework for pre-demo evaluation.* Also, in addition to them, there are detailed dissemination specific KPI"s that will be revisited and elaborated in the dissemination related Deliverables of the project.

Table 3: SHOW KPIs and their success target.

KPI	Description	Success target
KPI1	Number of SHOW UCs successfully deployed and tested in Pilots	At least 15 UCs (out of 22) are fulfilled and successfully demonstrated (at least in one site each).

KPI	Description	Success target
KPI2	Realisation of each UC, under the predefined in Section 1.3 operational and functional requirements (in terms of environment, speed, itineraries, etc.) in total (across all Pilot sites).	Realisation of UCs across Pilots, according to their plans and specifications > 70%.
KPI3	Number of citizen and cargo transported throughout the project per automated vehicle/ service type (PT, DRT, MaaS).	Number of citizens transported> 1500000 / Number of cargo transported> 350000 containers.
KPI4	Traveller acceptance rating of services (overall and of each specific group encompassing VRU groups).	Traveller acceptance rating (1-9 scale) over 7 (mean value).
KPI5	>% expected safety enhancement (WP10 simulations).	>10% (as PT/ DRT urban accidents are scarce); in specific for the VRU groups the target is >15% enhancement of VRU conspicuity by the AV; through better sensing techniques (upon test results of A7.5: Interaction between cooperative and non-cooperative traffic participants) and >25% enhancement of AV conspicuity by the VRU, through better HMI (upon test results of A7.4: HMI & Control/Handover strategies)
KPI6	Person km travelled by special groups of citizens (elderly, PRMs, children) transported throughout the project per automated vehicles/ service type (PT, DRT, MaaS).	>20% person kms travelled by special groups (in total, 5% for each sub-group).
KPI7	Concerning freight transport efficiency in last-mile deliveries: ratio of the average load to total vehicle freight capacity; percentage of vehicle-km run empty and operative cost of the travelled km.	Load factors of vehicles up to 70%; Empty haulage 20% or lower; operative cost of the travelled km; at least a reduction of 20% before- after Pilots.
KPI8	% reduction in CO <sub>2</sub> and air polluted emissions, as well as noise levels.	90% for CO <sub>2</sub> at city level, 30% for noise.
KPI9	% reduction in energy consumption, compared to existing conventional alternatives.	20% for passengers transport, 40% for freight.
KPI10	% reduction in energy consumption, compared to non-use of SHOW energy management services.	10%
KPI11	% increase in single vehicle Kms travelled: shared mobility modes will increase the % of AV usage and therefore cut the number of parked vehicles, reducing land occupation.	35% increase in AV kms travelled comparing to the average vehicle kms travelled before the Pilots.
KPI12	% increase in average vehicle occupancy: pooling strategies will increase AV occupancy rate and therefore cut the number of vehicles in use, reducing traffic levels and congestion.	Increase of at least 25% for AVs in low density areas comparing to the average vehicle occupancy in the same areas before the Pilots.
KPI13	% of PT QoS enhancement.	Increase of at least 25% for AVs in low density areas comparing to the average vehicle occupancy in the same areas before the Pilots.

D14.1: SHOW Project Management Plan, Quality Assurance & Risk Assessment Plan

KPI	Description	Success target
KPI14	Number of novel business models created	> 5
	and tested	
KPI15	Number of SMEs (internal and external to	> 3 internal, 15 external
	the project) that will use the SHOW services	
	Marketplace to develop services (during	
LADIAO	project's duration).	45
KPI16	Number of MoUs for services sustainability	>15
	created between various stakeholders at SHOW or new Follower cities.	
KPI17	Number of business models adopted that	> 3
IXF I I I	promote strategic partnering opportunities	
	and are multi-actor based.	
KPI18	Number of SHOW deployed fleets	> 50 vehicles in at least 10 Cities
	remaining at service after project end.	
KPI19	Number of AV fleets planned to be	> 200 vehicles
	deployed within 3 years after the project by	
	SHOW sites and liaised followers (with	
	relevant funding secured).	
KPI20	Number of alternative infrastructure	> 3 different schemes
	schemes to support deployment.	
KPI.21	No of peer reviewed publications in	>10 for journals, 30 overall
	scientific journals and overall.	
KPI.22	No of new services created.	>10
KPI.23	No of new algorithms created.	>5
KPI.24	No of patents created.	>5

# 3 Project features and work plan

### 3.1 Grant Agreement

The Grant Agreement (GA) for SHOW has been signed by all partners and the European Commission. It is accessible on the <u>Cooperation Tool</u> and in the <u>EU Portal Funding & Tender Opportunities</u>.

The GA is composed of the following reference documents:

Table 4: Grant Agreement overview.

Page No.	Chapters	Description	
Page 7	Terms & Conditions	Official EU rules, rights and obligations under the project	
Page 89	Annex 1	Description of the Action (DoA)	
		PART A contains the work plan (description of the work packages, deliverables, milestones, etc.)	
		PART B is the text of the proposal (detailed description of how the consortium will complete the work plan)	
Page 629	Annex 2	Estimated budget for the action	
Page 639	Annex 3	Accession Forms (partners' signatures)	
Page 709	Annex 4	Model for the financial statements and audit certificates	
Page 710	Annex 5	Model for the certificate on the financial statements	
Page 735	Annex 6	Model for the certificate on the methodology	

## 3.2 Subprojects and Work Packages

SHOW is built around four (4) cascading phases called Subprojects (SP):

- 1- SPI: Use Cases s and Business Scenarios
- 2- SPII: System architecture, technologies and tools
- 3- SPIII: Evaluation, demonstration and impact assessment
- 4- SPIV: Horizontal Issues

It consists of 18 closely interrelated WPs, as shown in the Pert chart below.

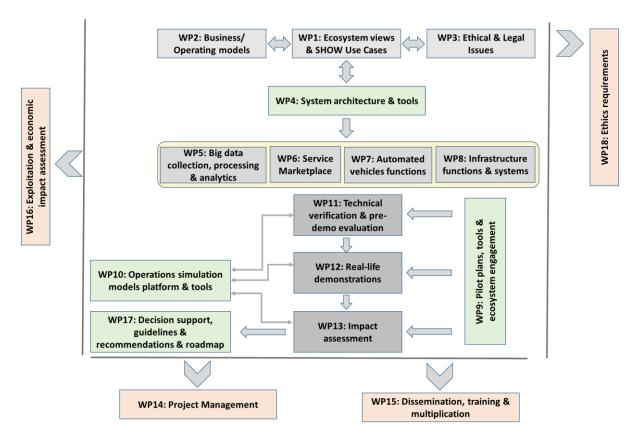


Figure 1: SHOW PERT chart.

The Work Packages of SHOW and Work Package leaders are listed below. In each case, a proxy has been defined. Start and end month for each are defined in the Gantt Chart following.

Table 5: SHOW Work Packages (WPs) and WP leaders.

SP/ WP No.	SP/WP title	Lead beneficiary entity	Lead physical person	Person- months
SPI	Use Cases and Business Scenarios	Leader: CERTH/HIT Subleader: ATE	Leader: Maria Gkemou Subleader: Alexander Fürdös	293.00
WP1	Ecosystem views & SHOW UCs	2 – CERTH	Maria Gkemou	120.00
WP2	Business / operating models	42 – IESTA	Werner Rom	96.00
WP3	Ethical and Legal Issues	54 – ATE	Alexander Fürdös	77.00
SPII	System architecture, technologies and tools	Leader: NAVYA Subleader: ICCS	Leader: Pierre Chehwan Subleader: Anastasia Bolovinou	1868.00
WP4	System architecture & tools	57 – ICCS	Anastasia Bolovinou	213.00
WP5	Big Data collection, processing and analytics	2 – CERTH	Josep Maria Salanova Grau	93.00
WP6	Services Marketplace	2 – CERTH	Konstantinos Votis	137.00

D14.1: SHOW Project Management Plan, Quality Assurance & Risk Assessment Plan

SP/ WP No.	SP/WP title	Lead beneficiary entity	Lead physical person	Person- months
WP7	Automated vehicles functions	4 – NAVYA	Pierre Chehwan	393.00
WP8	Infrastructure functions and systems	55 – AIT	Christian Stefan	98.00
SPIII	Evaluation, demonstration and impact assessment	Leader: TNO Subleader: VTI	Leader: Tariq van Rooijen Subleader: Anna Anund	1263.50
WP9	Pilot plans, tools & ecosystem engagement	49 – VTI	Anna Anund	101.00
WP10	Operations simulation models platform and tools	68 – VIF	Joachim Hillebrand	94.50
WP11	Technical verification & predemo evaluation	56 – IDIADA	Lucia Sanz	231.00
WP12	Real – life demonstrations	21- EUROCITIES	Peter Staelens	715.50
WP13	Impact assessment	52 – VUB	Evy Rombaut	121.50
SPIV	Horizontal Issues	Leader: UITP Subleader: ERTICO	Leader: Guido Di Pasquale Subleader: Nikolaos Tsampieris	591.50
WP14	Project Management	1 – UITP	Guido Di Pasquale	127.00
WP15	Dissemination, Training and Multiplication	3 – ERTICO	Nikolaos Tsampieris	255.00
WP16	Exploitation and economic impact assessment	19 - T-Systems	Ralf Willenbrock	133.00
WP17	Decision support, Guidelines & Recommendations & Roadmap	21 – EUROCITIES	Peter Staelens	76.50
WP18	Ethics requirements	1 – UITP	Guido Di Pasquale	N/A

The workplan timing is shown below.

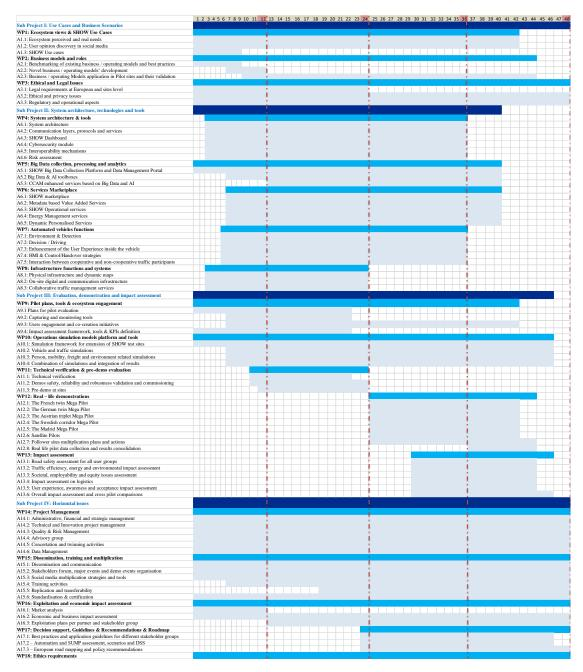


Figure 2: SHOW Gantt scheme.

SHOW piloting and demonstration plan consists of five (5) distinct phases, namely:

- Licensing/Authorisation, where the respective permissions, if required, for reallife demonstrations will be acquired,
- Technical verification & Commissioning, that will be held either in OEM's labs or JRC site at Ispra,
- Pre-demo evaluation that will be held in real-traffic but with no passengers (internal to the Consortium representatives from demo sites will participate in this phase),
- Real-life demonstration, where the actual real-life demonstrations will take place in the demo sites, and Post-demo services replication, with follower sites (existing and those connected during the project; including extra-European ones).

The **Technical verification & Commissioning** and **Pre-demo evaluation** encompass in their duration the optimisation that will be required before moving to the next phase.

SHOW will define a validation and commissioning framework to be implemented for all demonstrations planned in Mega and Satellite sites, regardless of each site's traits. It will follow an integrated approach including functional safety, safety performance and security, application to vehicles, infrastructure and supervision systems. There will be a 2 level approach: 1) "Market deployment" level – commercial deployment oriented; 2) "SHOW deployment" level – to ensure the quality of the pilot operation and outcomes in the scope of the project. Focus will be mainly on procedures, not in technical results; each provider will ensure the achievement of the defined level. Confidential information under Intellectual Property Rights (IPR) will be specially considered and protected. Validation tests will be performed by each provider (e.g. fail-operational) of the demo sites and/or in cooperation with JRC at Ispra site. The demonstration plans will equally be based on a common parametric evaluation framework that will respond to the fulfilment of a minimum common set of KPI's defined for the impact assessment phase.



Figure 3: SHOW Demonstration Plan.

The allocation of the SHOW Demo sites is shown in the following figure.

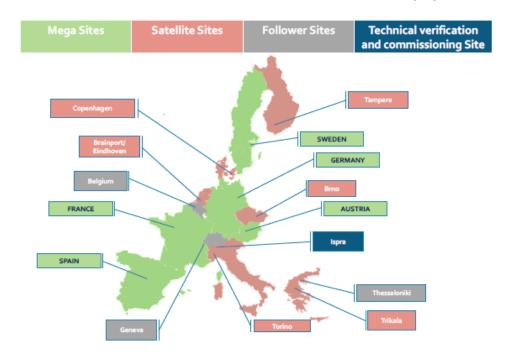


Figure 4: SHOW Demonstration Sites.

D14.1: SHOW Project Management Plan, Quality Assurance & Risk Assessment Plan

# 4 Consortium governance

#### 4.1 SHOW Governance scheme

As mentioned before, SHOW project encompasses 69 partners and 18 interdependent Work Packages (WPs) clustered under 4 Subprojects (SPs). Hence, it is important to establish a governance and management structure that is able to meet the challenges of a successful project implementation. It is designed in such a way in order to achieve the following goals:

- Lean structures and procedures for agile and cost-effective project management;
- Balanced distribution of activities & responsibilities among all partners;
- Efficient vertical and horizontal information flow, especially between Subprojects and Work Packages;
- Proactive conflict resolution mechanisms;
- Thorough assessment of potential risks involved;
- Optimal assignment of experienced personnel to the scientific, technical and managerial tasks.

The project structure (Figure 5) is defined as to allow reliable overall coordination, efficient communication, clear decision procedures, work flow giving rise to Deliverables meeting time and quality requirements, all performed in accordance to the European Commission Grant Agreement (GA) and the project Consortium Agreement (CA).

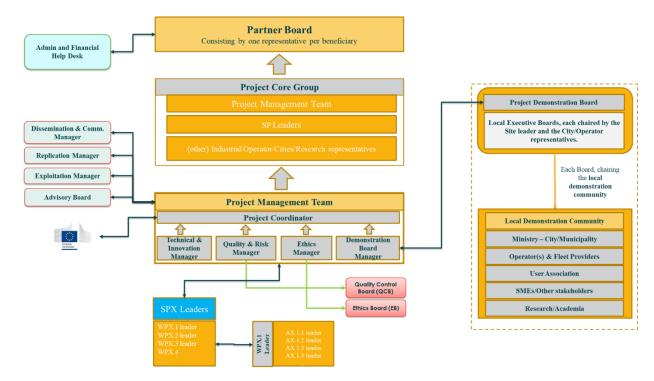


Figure 5: SHOW Project Management structure.

#### 4.2 The Consortium

The Consortium includes **32 Industrial entities** (12 OEMs and operators, 5 Tier-1 and telcos, 8 SMEs and 7 other industries) and **37 society related entities** (13 local authorities or their associations and other citizen engagement groups) and **24 research performers** as listed in the following table.

Table 6: The Consortium.

Туре	Name	Short Name
	UNION INTERNATIONALE DES TRANSPORTS PUBLICS	UITP
Stakeholder representatives	EUROCITIES ASBL	EUROCITIES
	INTERNATIONAL ROAD FEDERATION	IRF
	EUROPEAN PASSENGERS' FEDERATION IVZW	EPF
	POLE DE COMPETITIVITE IDFORCAR	ID4CAR
	EUROPEAN ROAD TRANSPORT TELEMATICS IMPLEMENTATION COORDINATION ORGANISATION - INTELLIGENT TRANSPORT SYSTEMS & SERVICES EUROPE	ERTICO
	STADT AACHEN	AACHEN
	TRAFIKSELSKABET MOVIA	Movia PTA
	BALLERUP KOMMUNE	BALLERUP
Cities, authorities and	ANAPTYXIAKI ETAIREIA DIMOU TRIKKAION ANAPTYXIAKI ANONYMI ETAIREIA OTA - E-TRIKALA AE	E-TRIKALA
users	STATUTARNI MESTO BRNO	BRNO
	CENTRE HOSPITALIER UNIVERSITAIRE DE RENNES	CHU RENNES
	AUSTRIATECH – GESELLSCHAFT DES BUNDES FUR TECHNOLOGIEPOLITISCHE MASSNAHMEN GMBH	AUSTRIATECH
	NAVYA	NAVYA
	EASYMILE	EASYMILE
	TRANSDEV GROUP	Transdev
	KEOLIS	KEOLIS
	WIENER LINIEN GMBH &CO KG	Wiener Linien
	RHEIN-NECKAR-VERKEHR GMBH	rnv
OEMs and Operators	E.GO MOOVE GMBH	e.GO Moove GmbH
	EMPRESA MUNICIPAL DE TRANSPORTES DE MADRID SA	EMT
	IRIZAR E-MOBILITY SL	IRIZAR
	SENSIBLE 4 OY	SENSIBLE 4
	SOCIETE DES TRANSPORTS INTERCOMMUNAUX DE BRUXELLES SSF	STIB
	Gruppo Torinese Trasporti S.P.A.	GTT
	VALEO VISION SAS	Valeo Vision
	SIEMENS MOBILITY GMBH	SIEMENS
Tier1 & Telcos	ERICSSON AB	EAB
	T-SYSTEMS INTERNATIONAL GMBH	T-Systems
	ROBERT BOSCH GMBH	BOSCH
	KAPSCH TrafficCom AG	KTC
	AVL LIST GMBH	AVL
	FEV EUROPE GMBH	FEV EUROPE GMBH
Other Industry	SWARCO MIZAR SRL	SWARCO MIZAR
	COMBITECH AB	COMBITECH
	OBJECTIVE SOFTWARE ITALIA SRL	OBJECTIVE
	INDRA SISTEMAS SA	INDRA

D14.1: SHOW Project Management Plan, Quality Assurance & Risk Assessment Plan

Туре	Name	Short Name
	SITOWISE OY	SITOWISE
SMEs	BESTMILE SA	BESTMILE SA
	EUROMOBILITA SRO	EUMO
	BAX INNOVATION CONSULTING SL	Bax &
	INOTITUT FUR INDIVIDUE FNEROUE	Company
	IESTA - INSTITUT FUR INNOVATIVE ENERGIE - STOFFAUSTAUSCHSYSTEME	IESTA
	ARTIN SPOL. S R.O.	ARTIN
	INFORMATION TECHNOLOGY FOR MARKET LEADERSHIP	ITML
	CTLUP SRL	CTLUP SRL
	ETHNIKO KENTRO EREVNAS KAI TECHNOLOGIKIS ANAPTYXIS	CERTH
	JRC -JOINT RESEARCH CENTREEUROPEAN COMMISSION	JRC
	NEDERLANDSE ORGANISATIE VOOR TOEGEPAST NATUURWETENSCHAPPELIJK ONDERZOEK TNO	TNO
	STATENS VAG- OCH TRANSPORTFORSKNINGSINSTITUT	VTI
	INSTITUT VEDECOM	VEDECOM
	Teknologian tutkimuskeskus VTT Oy	VTT
	VRIJE UNIVERSITEIT BRUSSEL	VUB
	RISE RESEARCH INSTITUTES OF SWEDEN AB	RISE
	AIT AUSTRIAN INSTITUTE OF TECHNOLOGY GMBH	AIT
	IDIADA AUTOMOTIVE TECHNOLOGY SA	IDIADA
	INSTITUTE OF COMMUNICATION AND COMPUTER SYSTEMS	ICCS
Research &	FZI FORSCHUNGSZENTRUM INFORMATIK	FZI
Academia	NATIONAL TECHNICAL UNIVERSITY OF ATHENS - NTUA	NTUA
	COMMISSARIAT A L'ENERGIE ATOMIQUE ET AUX ENERGIES ALTERNATIVES	CEA
	FUNDACION TECNALIA RESEARCH & INNOVATION	TECNALIA
	SALZBURG RESEARCH FORSCHUNGSGESELLSCHAFT M.B.H.	SRFG
	FONDAZIONE LINKS – LEADING INNOVATION & KNOWLEDGE FOR SOCIETY	LINKS
	DANMARKS TEKNISKE UNIVERSITET	DTU
	UNIVERSITA DEGLI STUDI DI GENOVA	UNIGENOVA
	CENTRUM DOPRAVNIHO VYZKUMU v.v.i.	CDV
	UNIVERSITE DE GENEVE	UNIGE
	VIRTUAL VEHICLE RESEARCH GMBH	VIF
	DEUTSCHES ZENTRUM FUER LUFT -UND RAUMFAHRT EV	DLR

In addition to the above beneficiaries, **SHOW** has **9 third parties associated** and a wide **associated supporting stakeholder ecosystem.** SHOW has engaged through Letters of Support/Commitment a long list of stakeholders. In specific: **18 Cities/Municipalities/Regions** [MobilitymoveZ.NL & City of Eindhoven (NL), Stadt Mannheim the Metropolregion Rhein-Neckar and the City of Mannheim/Chair of EUROCITIES Mobility Forum (DE), Region of Zealand & Capital Region of Denmark (DK), Municipalities of Trikala and Thessaloniki (GR), City Council of Madrid, Mobility Management and Technology (ES), the Development of Urban Environment and Infrastructure (FI), Region Normandie and Rennes Metropole (FR), the Turin City Council (IT), Linköping Municipality (SE), the Federal State of Salzburg, Directorate of Infrastructure and Transport, the Municipality of Koppl and the City of Vienna (AT)], **7 Ministries** [the Federal Ministry for Transport, Innovation and Technology for the Republic of Austria, the Czech Republic Ministry of Transport, the Finnish Ministry of

Transport and Communications, the Mobility Management and Technology, Directorate General for Traffic Madrid and the Danish Ministry of Transport, Building and Housing, the Greek Ministry of Infrastructure and Transport and the Brussels Ministry of Mobility and Public Works], 12 Operators [Konstantinos Mesimertsis, KTEL TRIKALON and Kouremenos Georgios S.A. (GR), Västtrafik AB (SE), Nobina Denmark, Copenhagen Metro and Autonomous Mobility A/S (DK), Hanseatische Fahrzeug Manufactur, Karlsruher Verkehrsverbund GmbH, Verkehrsverbund Rhein-Neckar GmbH and Verkehrsvertriebe Karlsruhe GmbH (DE) and Holding Graz -Kommunale Dienstleistungen GmBH and Österreichische Bundesbahnen (AT)], 9 Stakeholders [DIGITAL CITIES OF CENTRAL GREECE, Anytime (Interamerican Property & Casualty Insurance Company S.A.), Vodafone Greece (GR), The Finnish Transport and Communications Agency (TRAFICOM), Hanseatische Fahrzeug Manufaktur GmbH (DE), the Salzburg Transport Authority, Business Ballerup (DK) and Città della Salute e della Scienza (Hospital Management Agency) in Italy], 12 Umbrella Associations (CLEPA, ECTRI, EARPA, Y4PT, ALICE, EDF, AGE, European Cyclists' Federation, Information Technology for PT and Walk 21 in Belgium, VDV in Germany and AEVAC in Spain), 3 Cities that have pre-agreed for replication (Málaga Municipality, City Hall of Palma de Mallorca and BKK Centre for Budapest Transport), and, finally, 11 entities around the world having pre-agreed in twinning (Texas A&M Transportation Institute, Iteris, Contra Costa Transportation Authority from the US, China Automotive Technology and Research Center in China, the Australian Road Research Board, the Curtin University in Perth and Roads Australia from Australia, TUMCREATE and Centre for Excellence for Testing and Research of AVs in Singapore, the Advanced Public Transportation Research Center, National Taiwan University in Taiwan and the European Department of Korea Institute of Science and Technology Europe). All Letters are attached as Annexes of the project Grant Agreement.

In addition, SHOW has been endorsed since the proposal phase by a series of European bodies, namely: AGE, ALICE, ECF, CLEPA, EARPA, ECTRI and EDF.

#### 4.3 Consortium bodies

#### 4.3.1 The Partner Board (PB)

The Partner Board (PB) in the Consortium is the ultimate and top level decision body where each project beneficiary is represented by one person (and a proxy). The PB has the overall responsibility for the direction of the project, and has the power to agree upon its proposals for the allocation of the project's budget in accordance with the EC Grant Agreement; actions affecting defaulting partners; participation of new partners in the project, by entering into the EC contract and the Consortium Agreement; changes to technical specifications in Annex 1 of the GA and exchange of activities between partners. Recommendations for amendments to the work plan, major technical, financial and resource allocation decisions along with periodic and final reports will be submitted to the GA for ratification, including without limitation, decisions regarding technical and business direction of the project, amendments to the DoA and effort allocation, specific contractual issues with the EC, policies for promotion and exploitation of results and financial planning and control and other administrative arrangements.

The main PB duties are:

Define and maintain overall project objectives, targets, general directions, implementation plans;

D14.1: SHOW Project Management Plan, Quality Assurance & Risk Assessment Plan

- Evaluate the progress of the project & approves progress reports and milestone;
- Elaborate actions needed to be taken in case of deviation;
- Approve changes to Consortium Agreement and contracts. Decide on new consortium partners;
- Handle defaulting parties (if required);
- Agree on (re-)allocation of budget;
- Act on conflict resolution (highest level);
- Maintain procedures for knowledge management;
- Establish quality procedures;
- Review risks:
- Develop dissemination and exploitation plans;
- Coordinate external relations (press, standardization, etc.);
- Coordinate operational matters, including reporting and calls for meetings.

#### 4.3.2 The Project Core Group (PCG)

The Project Core Group (PCG) makes executive decisions on strategic issues and has a major impact on the overall outcomes and success of the partnership. Major decisions concerning overall technological, innovation and exploitation direction of the project are taken herein. Policies, standards, quality and IPR/knowledge management and publishing procedures will be approved by the PCG. It will also make recommendations for amendments of the EC GA towards ratification by the PB. Overall, the PCG is subject to the decisions made by the Partner Board.

#### The PCG consists of:

- the Project Management Team (PMT) that will chair the Board;
- the Subproject (SP) Leaders, which are responsible for the overall monitoring and performance of the SP they are responsible for and will report on a monthly basis about it to the PMT. In a subsequent way, WP leaders report to SP leaders, whereas Activity leaders report to WP leaders.
- Other Industrial representatives: TRANSDEV, KEOLIS, EASYMILE, VIF, FEV, AVL & Other Research/Academia & end-users representatives: VEDECOM, AIT, VTI, TECNALIA, RISE, EUROCITIES. From time to time, the PCG may include additional members, to ensure that all major project perspectives will be covered. The PCG composition will be ratified by the Partner Board.

The leaders (proxies will be defined to replace the leaders whenever needed) of each project SP are as follows, as listed also in Table 5:

- SP I: Use Cases and Business Scenarios Leader: CERTH/HIT; Subleader: ATE;
- SP II: System architecture, technologies and tools Leader: NAVYA; Subleader: ICCS;
- SP III: Evaluation, demonstration and impact assessment Leader: TNO;
   Subleader: VTI:
- SP IV: Horizontal issues Leader: UITP; Subleader: ERTICO.

#### 4.3.3 The Project Management Team (PMT)

The PMT will be responsible for the day-to-day project management and the follow-up of decisions and directions derived from the EC, the PCG and the Partner Board meeting the GA and other EC requirements.

The PMT shall report to and be accountable to the Partner Board.

It consists of:

- the **Project Coordinator** Guido Di Pasquale, UITP
- the Technical & Innovation Manager Dr. Evangelos Bekiaris, CERTH/HIT
- the Quality & Risk Manager Nikolaos Tsampieris, ERTICO
- the Ethics Manager Anna Anund, VTI
- the Demonstration Board Manager Peter Staelens, EUROCITIES

The Project Coordinator (PC) and the Technical & Innovation Manager activities are outlined in WP14. The PC who is responsible for the overall project execution chairs the PB.

The Quality & Risk Manager chairs and interacts on a weekly basis with the Quality Control Board (QCB). He will assist the Project Coordinator and the Technical and Innovation manager in the overall monitoring and control of the project. The relevant activities are outlined in WP14.

The Ethics Manager chairs and interacts on a weekly basis with the Ethics Board (EB).

The Demonstration Board Manager works closely together with the Project Demonstration Board formed by the demonstration leaders, the local operators, authorities and the local community needed to perform the demonstration.

#### 4.3.4 The Project Demonstration Board (PDB)

The Project Demonstration Board (PDB), that is reporting to the Project Core Group on a monthly basis through TNO (SP3 leader) and EUROCITIES (Demonstration Board leader) and consists of the Executive Boards of each Mega and Satellite demonstration site of the project; each one being represented by the denoted leader and a City or Operator representative.

EUROCITIES, as the PDB leader, is responsible for the upper level coordination and monitoring of all demonstration activities in SHOW.

As mentioned in the project Governance Scheme, the Executive Boards of each Site consist of the site leader and the City/Operator representative in each case. The Executive Boards are defined in the following table and are subject to changes/replacements in the course of the project. It should be noted that the City/Authority/Operator representatives are in some cases from entities internal and in other cases external to the project. The latest reveals that SHOW has started from the beginning the engagement of the wider communities.

Table 7: The Project demo Executive Boards (of Mega and Satellite sites).

Mega/Satellite demo	Demo Site Executive Board Site Leader City/Authority/Operator		Demo Site Executive Board	
site				
		representative		
Chair of the PDB: Peter Staelens, EUROCITIES				

Mega/Satellite demo	Demo Site Executive Board		
site	Site Leader	City/Authority/Operator	
5 1 1 1 1 5 1 1	N 1/ 5 1 1/5555014	representative	
French twin Mega Pilot	Nadége Faul, VEDECOM	Catherine Goniot, Rouen Métropole	
		Florent Poiret, CHU Rennes	
		Gwénaël Bodo, Rennes Métropole	
German twin Mega Pilot	Katharina Karnahl, DLR	Isabelle Pitre, City of Aachen	
		Michael Fritz, City of Karlsruhe	
		Tim Neugebauer, City of Mannheim	
Austrian triplet Mega Pilot	Alexander Fürdös, ATE	Martin Demel, Wiener Linien	
		• Susanne Pröstl, Wiener Linien	
Swedish corridor Mega Pilot	Tor Skoglund, RISE	Mattias Näsström,     Östgötatrafiken	
		Jonas Sjödin, City of Linköping	
Madrid Mega Pilot	Lucia Isasi, TECNALIA	Julian del Olmo, EMT     Cesar Omar Chacon, EMT	
Leader of all Satellite sites:	Pekka Eloranta, SITOWISE		
Tampere Satellite site	Pekka Eloranta, SITOWISE	Mika Kulmala, City of Tampere	
Copenhagen Satellite site	Mads Bergendorff, MOVIA	TBC	
Brainport Eindhoven Satellite site	S.T.H. (Sven) Jansen, TNO	TBC	
Trikala Satellite site	Anna Antonakopoulou, ICCS	Odysseas Raptis, e-Trikala     Giorgios Klonaris, e-Trikala	
Turin Satellite site	Brunella Caroleo, LINKS	Nicola Farronato, Città di Torino	
Brno Satellite site	Marek Vanzura, CDV	Ivan Hlousek, City of Brno	

In turn, each Executive Board chairs the local demonstration board that – in a superset – consists of the following local entities:

- Ministry
- City/Municipality
- Operators and Fleet Providers
- User Association
- SME's and other stakeholders
- Research & Academia entities that participate in the SHOW project either as full beneficiaries or through Letter of Support/Commitment.

The full contact list of each SHOW demo site local board is available upon request and is considered a living document during the project.

#### 4.3.5 The Quality Control Board (PCB)

The Quality Control Board (QCB) is responsible for supervising the high quality and intime implementation of the SHOW workplan and its planned outcomes (milestones & deliverables). The QCB consists of the following members:

- the Quality and Risk Manager (ERTICO),
- the **Project Coordinator** (UITP),
- the Technical & Innovation Manager (CERTH/HIT),
- one internal expert (or more) assigned by each project beneficiary

The internal expert(s) assigned by each partner will be at least a Senior Researcher or Project Manager, not directly involved in the project, with extensive know-how in the topic of the specific deliverable, excluding its authors. Members of the different forums of the project will be considered as potential reviewers especially for the public deliverables. Also, as indicated in Appendix II that provides the peer review plan of the Deliverables, for some selected Deliverables, Advisory Board members will be asked to provider their review in addition.

The QCB will ensure the conformity of all project Deliverables with their respective requirements (i.e., the SHOW GA and the current Quality Plan).

#### 4.3.6 The Ethics Board (EB)

The Ethics Board (EB) ensures the compliance of the project to Ethical issues and requirements. Its upper goal is to guarantee that all evaluation and demonstration activities planned abide to regulation.

Chaired by VTI, it consists of one representative by each demonstration site of the project assigned with the task to oversee the compliance of activities held to the ethics related principles set.

Within A3.2 "Ethical and privacy issues", the Ethics Board will issue an **Ethics and Data Privacy Manual** (D3.2), which will be progressively enriched and updated in D3.4 and D3.5.

The Ethics and Data Privacy Manual will cover both the ethical requirements for setting up the demonstration's sites including all cities involved, but also the final evaluations and the ethical approval needed to collect data on humans. It also includes the overview of external and internal to the project ethical requirements for countries and organizations involved, whilst it will finally provide a detailed Data Privacy Impact Assessment (DPIA).

Furthermore, within WP18 "Ethics requirements", UITP will confirm the appointment of a **Data Protection Officer** (DPO) and the availability of the contact details of the DPO to all data subjects involved in the research.

D18.1 "**Protection Of Personal Data** (POPD) – H – Requirement No. 1" will provide templates for internal project ethical applications forms, informed consent, data privacy, protection forms, data management plan, etc.). The signed informed/consent forms throughout the project will be collected herein and presented to the Commission upon request. In D18.2 "POPD – Requirement No. 3", it will be explained how all of the data that SHOW intends to process is relevant and limited to the purposes of the research project (in accordance with the 'data minimisation 'principle).

Within A14.6 "Data Management", a **Data Management Plan** (DMP) will be issued in D14.2 and updated in D14.3. The DMP will detail what data the project will generate, whether and how it will be exploited or made accessible for verification and re-use, and how it will be curated &and preserved following the FAIR principles, defining their way/means of collection (against enhanced General Data Protection Regulation (GDPR) compliant templates) and identifying the open access layer. For more detail

on data management, refer to the section 2.2.1.2 "Knowledge and data management and protection" of the GA, p.252.

Furthermore, the SHOW Ethics Board will define the overarching procedure and criteria for identification and recruitment of participants across pilot sites and pilot testing activities and include them in D3.2. Within this task, the collection and monitoring of ethical approvals, before and during project pilots, is included.

The Ethics Board will issue regular updates of the project Data Protection Policy and it will ensure that the involved Partners are getting familiarized with the process of Data Privacy Impact Assessment (DPIA) of the project.

Also, will define and ensure the implementation of the security measures required to **prevent unauthorised access to personal data** or the equipment used for processing. Description of the anonymization and pseudonymisation techniques that will be implemented and detailed information on the informed consent procedures in regard to data processing will be included.

**Gender and equity issues** will be monitored to guarantee equal (to the maximum extent) representations of genders, age groups, mobility limitations and socio-economic groups, especially in relation to the demonstration's sites evaluations.

If deviations are identified from the defined principles, feedback will be given to the relevant partners for mandatory adjustments and the monitoring procedure templates and approvals received from the regional authorities in each site/country. All requirements emerging from the ethics report of the proposal will be continuously addressed and monitored in the context of this task.

#### 4.3.7 The Advisory Board (AB)

The Advisory Board (AB), led by ERTICO continuously provides its consultation to the PMT, throughout the whole project course. It consists of high level experts and ensures that the project is aligned and up-to-date with the other related activities and projects internationally, encompassing also in this respect representatives from the key twinning actions planned in the project.

The Advisory Board members are namely:

- **Tom Voege**, independent advisor in the area of transport policy;
- Christos S. Xenophontos, Assistant Director, Rhode Island Department of Transportation, US and Co-Chair of the International Committee at TRB;
- Julia Wadoux, Policy Coordinator for Health, ICT and Accessibility, at AGE;
- Adam Bodor, Advocacy and EuroVelo Director, European Cyclists' Federation,
- Endre Angelvik, RUTER Oslo, Chair of the UITP Combined Mobility Committee and UITP SPACE;
- **Georgios Giannopoulos**, Professor emeritus Aristotle University of Thessaloniki, cor. Member Academy of Athens;
- Suzanne Hodley, Senior Manager at Polis Network.

Other international experts will be considered as part of an extended Advisory Board when necessary and, also, in case of liaison for international cooperation (twinning activities) with US, Korea, Japan, Singapore, Australia and China.

A number of experts already expressed the interest to support SHOW's activities through a Letter of Support, as listed below. The list will be revisited during the course of the project.

- Yu, Director of Intelligent Vehicle and Automotive Software Testing Office in CATARC, China.
- David Stuart Watt, President of Roads Australia.
- Timothy Papandreou, CEO, Emerging Transport, US.
- Young-Kyun Lee, Executive Director of ITS Korea, Republic of Korea.

Key layers of collaboration with the members of the AB have been defined:

- 1. Review of selected SHOW Deliverables, as noted in the Appendix II.
- 2. Review of the risk mitigation strategies of the project on annual basis.
- 3. Participation to demo and other events organised by the project.
- 4. Participation in the Stakeholder Forum.
- 5. Consultation on key extraordinary challenges emerging during the course of the project.

#### 4.3.8 Other Bodies

Other bodies participating in the project governance are as follows:

- Dissemination & Communication Manager: Irina Patrascu-Grant, Director partnership development and communications at ERTICO; visual communication specialist, will coordinate all dissemination activities of the project
- Exploitation Manager: Ralf Willenbrock; ITS Product Manager of T-Systems, being responsible for coordinating the business models development, application per site, validation, optimization as well as coordination of the exploitation plans of all Partners.
- Replication Manager: Odisseas Raptis, CEO of eTrikala –Trikala City development agency, being responsible for the coordination and monitoring of all replication activities in the project, starting from its early beginning with the contribution in needs inventory to the end of the project with the issue of the follower sites replication plans.

## 5 Key project management processes

#### 5.1 Introduction

The project management approach is based on management plans and techniques used successfully for other European projects coordinated by UITP and CERTH/HIT. SHOW project has a complex organisational structure including partners with complementary and interdisciplinary expertise. It requires an efficient management structure, which can handle the complexity and assure a smooth implementation and achievement of its ambitious goals. The aim of the management structure and procedures is to organize and manage the foreseen resources in such a way that the project is completed within the defined scope, quality, and time and cost constraints.

The general purpose of the project management activities are financial, administrative, scientific and knowledge & innovation aspects, i.e. coordination of activities, analysis and design of objectives and events, planning the work according to the objectives, risk management, allocation and controlling of resources, assigning tasks, controlling project executions, tracking and reporting progress, analysing the results based on the facts achieved, forecasting future trends in the project, quality management, conflict resolution, identifying, managing & controlling changes, project closure, coordination of dissemination activities, management of intellectual property.

#### 5.2 Decision process and conflict resolution

The PCG will provide a forum for the discussion of major management issues and technical issues. Their decisions are binding for the project and will be based on recommendations from the PMT. The PCG will decide on the work plan and will prepare proposals to the Commission.

All reports, including the Progress Reports and the Deliverables will be discussed and approved before being sent to the Commission.

The procedures for decision-making within the PCG are following a majority vote, with the Project Coordinator having the casting vote. Each entity participating in the Partner Board has one vote. It can also amend PCG's decisions with a 2/3 majority.

The Partner Board serves as an overall monitoring board and holds a decision making role mainly when a serious disagreement occurs in the PCG.

Day-to-day decisions at the technical level will be taken by the PMT. When it comes to more serious decisions affecting the overall project, the WP leaders will provide input to the SP leaders, who in turn participate in the PCG.

For any conflict or dispute that arises in the work of one or more partners, first, the partner or partners involved will make an effort to immediately deal with the contingency. In case this is not achieved, the steps listed below will be followed in their respective order:

- 1) Involvement of the WP leader (if applicable) to resolve the issue.
- 2) Involvement of the Subproject (SP) leader.
- 3) Involvement of the Technical & Innovation Manager.
- 4) Involvement of the Project Coordinator.
- 5) Notification to the Project Core Group.

6) If resolution is not achieved after all the above steps are taken, the issue will be brought to the attention of the EC.

#### 5.3 Activity and Resource Management

In order to manage and document the project's results in the most efficient way, activity execution and management will be organised in a distributed way, following the project structure defined in the DoA, by the leaders of activity management at each level as seen below:

- 1<sup>st</sup> level: Activity
- 2<sup>nd</sup> level: Work Package (WP)
- 3<sup>rd</sup> level: Subproject (SP)
- 4<sup>th</sup> level: Project Management Team (PMT)
- 5<sup>th</sup> level: Project Core Group (PCG)
- 6<sup>th</sup> level: Partner Board (PB)

Progress, activity execution, use of resources and risk management involved in the preparation of each Deliverable is followed by Activity, WP and SP leaders. Each Partner involved in a given Activity will be required to report to the Activity leader on progress and achievement of targeted outcomes in which they are involved according to the work programme and of the DoA. These targeted outcomes shall include, but not be limited to, the following:

- Deliverable and Activity objectives for the period;
- Work progress towards objectives over the time period covered (including meetings and teleconferences);
- Internal Control Points/Milestones/Deliverables achieved in the period;
- Explanation of the gaps and their impact on other tasks;
- Reasons for failing to achieve critical objectives and/or not being on schedule, and impact on other tasks as well as on available resources and planning;
- Level of Success Criteria and foreseen Innovation fulfilment;
- Corrective actions planned or taken.

Work Package leaders will oversee the Activities' progress and use of resources, and report the advancement to the Subproject leader and the Technical and Innovation Manager. The Technical and Innovation Manager will liaise with the Coordinator and bring in his attention the progress, risks and issues that need to be managed at that Project Management Team level. Key strategic and critical issues will be also brought in the attention of the project Core Group. Finally, management of Consortium level issues is done at the level of the Partner Board.

### 5.4 Process for initiation / planning of WPs and tasks

- 1. Technical and Innovation Manager in synergy with the SP leaders request WP leaders to initiate their WPs.
- 2. WP leaders request Activity leaders to initiate tasks.
- 3. Activity leaders come back with working document/detailed plans.

#### 5.5 Process for WPs and tasks performance

- 1. Each partner responsible for performing part of a task prepares an internal report with the results obtained as soon as the task finishes. This internal report is sent to WP partners.
- 2. WP partners send comments, if any, on this report within 5 days. The author revises the report and submits the final one to the WP leader with copy to all partners.
- 3. If one or more activities result into a Deliverable, the Deliverable main author synthesizes the tasks internal reports into the expected Deliverable.
- 4. The Deliverable main author submits the Deliverable for peer review with a notification to the Quality Manager, the respective WP and SP leader and the Technical & Innovation Manager.
- 5. The Quality Manager follows the process as defined in section 6.
- 6. The Deliverable Author sends the Deliverable for submission to the Coordinator, after conforming to the Peer Review process outcomes, with notification to the Quality Manager, the respective WP and SP leader and the Technical & Innovation Manager.
- 7. The Coordinator submits the Deliverable to the European Commission, with notification to the Author, the Quality Manager and the Technical & Innovation Manager.
- 8. As soon as all Deliverables and their official/unofficial updates in a WP are submitted to the European Commission through the Coordinator (after having been peer reviewed), the WP is considered closed.

#### 5.6 Communication tools and mechanisms

In order to avoid an excessive use of email that would result in a potential loss of information, especially in such a big Consortium, and having in parallel the need to keep the whole Consortium well informed and always up to date of the project progress, the project communication mechanisms will reflect the structure of the project, and be targeted as much as possible to an as much as possible dedicated group of members in each case.

To obtain maximum flexibility, transparency and awareness, all the documents in the project shall be transmitted and published via the **project management tool** (Cooperation Tool<sup>1</sup>). In addition and on complementary asis, direct transmission of information to the partners will be used where appropriate via email.

The objectives and advantages of such a tool are namely:

- Targeted team communication
- Centralised meeting information: agenda, minutes, etc.
- Document repository
- Multi-platform / multi-device access
- Flexible and customizable

CooperationTool (CT) is a Web application aimed at supporting the collaborative work of geographically distributed research teams involved in European research projects

<sup>&</sup>lt;sup>1</sup> https://www.cooperationtool.eu

(CT4-Cooperationtool4, n.d.). SHOW Project has its own domain at the CT that is open only for the project's participants.

For access to the website, users are provided with a username (e-mail address) and password (automatically created by the website during the first registration). Beneficiaries who do not have access to the website can ask the Coordinator to open an account. The CT serves as a repository for all documents, including confidential ones.

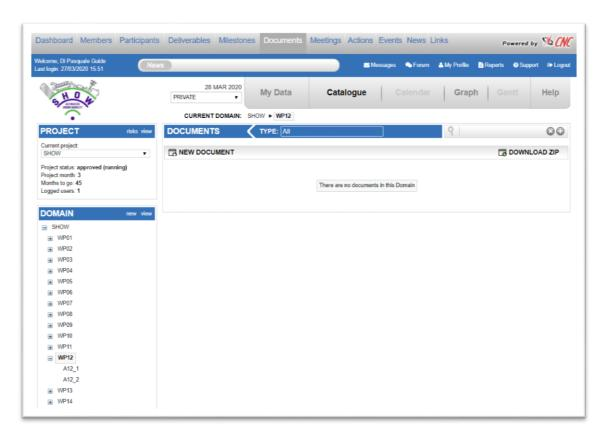


Figure 6: CooperationTool for SHOW document sharing.

Internal reporting will include management (progress, conflict handling, etc.) and other reports produced by the SP/WP Leaders. The SP/WP/Activity Leaders will produce the minutes of their own WP/Activity meetings and will contribute to periodic reports, as appropriate.

In addition, every official meeting of the project should be traceable on the Cooperation Tool in the Meetings section (Minutes of meetings and Agendas), allowing the members to be informed about meetings and allowing them to claim those travel costs when applicable.

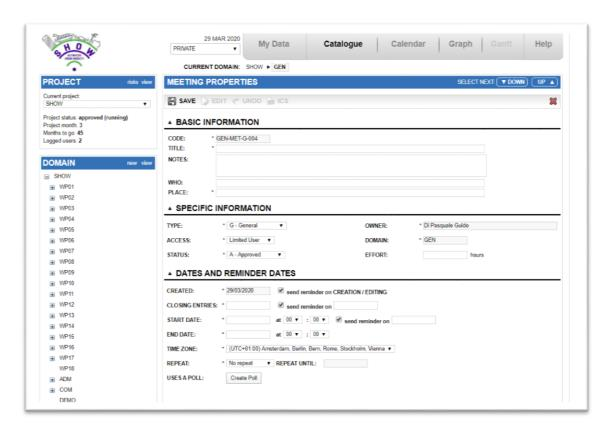


Figure 7: CooperationTool for management of SHOW meetings.

All project's bodies, as listed in section 4.3, have dedicated mailing lists generated by the CooperationTool, e.g. <a href="mailto:SHOW.GEN.GU@cooperationtool.eu">SHOW.GEN.GU@cooperationtool.eu</a> for the email distribution to all partners.

The coordinator will ensure a continuous support to partners through dedicated experienced persons acting as "**Help Desk**". The Help Desk will monitor the status of the partners and support on demand any project management and administrative request in order to anticipate critical issues and mitigate any type of risk related to the management of the project's partners.

The Help Desk is (currently) formed by:

- Guido Di Pasquale and Sylvia Derveaux (UITP)
- Maria Gkemou, Matina Loukea, Anastasia Kostouli and Mando Karvelli (CERTH/HIT)

In addition, a specific section in the CooperationTool has been reserved to serve as a repository for the documentation to be accessible by the Project Management Team. A respective dedicated place has been reserved to be accessible only by the Project Officer and another one by the Advisory Board.

As such, all project documentation will be stored in the corresponding Cooperative Tool domain (there is one dedicated for each WP and Activity) following the versioning system that is supported therein (with respective notifications to the members, also supported by the tool). The Coordinator has already trained the Consortium members on the CooperationTool through a webinar.

Each partner will be responsible for hosting code developed for the project in specific repositories (e.g. gitlab, github, other git clients). Access to this code to other project partners will be specified and clarified between the partners and the WP leader, the SP leader and the Technical Manager in case code sharing is extended between multiple WPs. In any case, links to external respositories will always exist in the respective domains of the CooperationTool to allow centralized knowledge retrieval throughout the project.

CooperationTool Posts (or e-mails) headings in SHOW will follow the convention below:

- "SHOW PMT title of message": for posts/e-mails concerning only the PMT.
- "SHOW All title of message": for posts/e-mails concerning all project participants.
- "SHOW PCG title of message": for posts/e-mails concerning only the Project Core Group.
- "SHOW SPx/WPx/Ax title of message": for posts/e-mails concerning specific SPs/WPs/Activities.
- "SHOW Demo sites title of message": for posts/e-mails concerning demonstration sites and their activities.

#### 5.7 Project meetings

In order to ensure a rapid and efficient launch of the project tasks, dedicated management tools and procedures, fitting all specific management requirements will be proposed from the start of the project. These tools will be placed under the responsibility of the project Core Group, the Project Management Committee, the Work Package Leaders and the Activity Leaders. As mentioned in the previous section, the CooperationTool is the tool to be used for meeting management and record keeping.

To ensure the project maintains rhythms and a team dynamic, the project will be oriented around team meetings on several layers, as listed in

Table 8. Overall, the following process will be followed for any type of meeting.

- Before each scheduled meeting (of any type), the initiator prepares a draft agenda (using the format of **Appendix VI**) and sends it to expected participants for revision and finalisation.
- 2. During the meeting, the initiator/chair of the meeting (of any type) is responsible for keeping minutes, which are following the template of **Annex VII**. Minutes are sent within **7 calendar days** after the meeting end and comments from participants are accepted within **14 calendar days**.
- 3. The meeting initiator/chair sends the final revised meeting minutes to the whole team concerned in each case within another **2 calendar days**.

In specific, the Coordinator announces the Partner Board meetings at least four months in advance, except for extraordinary cases in which meetings may be called at short notice. **Partner Board Meetings minutes**, as an exception to the above schedule, will be produced by the PMT and distributed to all for review within **15 calendar days** as of the meeting realization date. Comments will be received in a timeframe of another **15 calendar days**.

The anticipated meetings flow in the project upon the various layers is as follows.

Table 8: Meetings frequency, goal and participants per consortium body.

Consortium body	Frequency	Goal	Participants
Partner Board (PB)	1 physical meeting	Partner Board (PB)	1 physical meeting
	twice per year (up to		twice per year (up to
	1 more extraordinary		1 more extraordinary
	meeting may be		meeting may be
	convened upon the		convened upon the
	PMT or the PCG		PMT or the PCG
	decision); in addition,		decision); in addition,
	2 virtual meetings		2 virtual meetings
	yearly.		yearly.
Advisory Board (AB)	1 physical and 1	Advisory Board (AB)	1 physical and 1
	virtual meeting per		virtual meeting per
	year.		year.
Project Management	4 physical meetings	Project Management	4 physical meetings
Team (PMT)	annually – may be	Team (PMT)	annually – may be
	convened in		convened in
	conjunction with PB and PCG meetings		conjunction with PB and PCG meetings
	(extraordinary		(extraordinary
	meetings may be		meetings may be
	convened upon the		convened upon the
	Coordinator request)		Coordinator request)
	– and 1 virtual		<ul><li>and 1 virtual</li></ul>
	meeting per month.		meeting per month.
Project Core Group	4 physical meetings	Project Core Group	4 physical meetings
(PCG)	annually - may be	(PCG)	annually - may be
	convened in		convened in
	conjunction with		conjunction with
	Partner Board and		Partner Board and
	EB meetings – and 1		EB meetings – and 1
	virtual meetings		virtual meetings
Droinet	every 2 months.	Drainat	every 2 months.
Project Demonstration	3 physical meetings annually with the	Project Demonstration	3 physical meetings annually with the
Board (PDB)	whole of the local	Board (PDB)	annually with the whole of the local
Doald (FDD)	community and 1	board (FDB)	community and 1
	virtual meeting		virtual meeting
	monthly.		monthly.
Technical &	4 physical meetings	Technical &	4 physical meetings
Innovation	annually - may be	Innovation	annually – may be
Management	convened in	Management	convened in
	conjunction with PB	· ·	conjunction with PB
	meetings		meetings
	(extraordinary		(extraordinary
	meetings may be		meetings may be
	convened upon the		convened upon the
	Technical and		Technical and
	Innovation manager		Innovation manager
	request) – and 1		request) – and 1
	virtual meeting once per month.		virtual meeting once per month.
Subprojects	4 physical meetings	Subprojects	4 physical meetings
- Ganhi olecia	annually – may be	Ounhinlens	annually – may be
	convened in		convened in
	00/11/0/100		33717 3713 371

D14.1: SHOW Project Management Plan, Quality Assurance & Risk Assessment Plan

Consortium body	Frequency	Goal	Participants
	conjunction with other meetings (extraordinary meetings may be convened upon the respective SP leader request) – and 1 virtual meeting per month.		conjunction with other meetings (extraordinary meetings may be convened upon the respective SP leader request) – and 1 virtual meeting per month.
Work Packages	Physical meetings will be convened as many times required and upon decision and request by the WP leader, in conjunction with other physical meetings.	Work Packages	Physical meetings will be convened as many times required and upon decision and request by the WP leader, in conjunction with other physical meetings.

Extraordinary meetings for all project's bodies can be called anytime by the PC to handle extraordinary situations, e.g. discussing and assessing the impact of COVID-19.

As mentioned in the previous section, (all types of) meetings information will be stored in the CooperationTool. PMT meetings will be kept confidential to the PMT members.

#### 5.8 Reporting processes

#### 5.8.1 Internal Report

Every 6 months, the Project Coordinator (UITP) will coordinate the production of an Internal Report (financial and technical) in collaboration with CERTH/HIT on the basis of a template that will follow the guidelines provided by the PO and will follow the same principles – though in a lesser extent - as the formal mid and final progress reports. The template will be made available before each Internal Report is due, as it may be subject to small changes from one internal reporting period to the other depending also the comments and requests of the PO.

Content of the template is as follows:

- Summary on progress and highlights
- Progress towards the planned objectives
- Deviations from Annex 1 of the GA
- Statement on the use of resources
- Critical implementation risks and mitigation actions
- Dissemination activities, scientific publications and intellectual property rights
- Gender balance
- Future steps for the next 6 months

All partners will send their completed templates back to the Project Coordinator who will review them. Once approved, they will be collated into a comprehensive Internal Report. This report will then be submitted to the European Commission as they are also deliverables and made available to the Consortium.

The financial figures are collected every 6 months via the Cooperation Tool, which includes functionalities developed for the financial management of EU funded project. Each periodic report is divided into internal accounting periods of the duration of six months. The collection of financial figures every six months is providing the Coordinator with an accurate tool to keep track of the project expenditures and to identify and prevent possible problems that might arise during the lifetime of the action.

Each beneficiary is responsible to report cost & explanation incurred during each accounting period. Costs and efforts are to be reported at least at WP level, which is the minimum level required according to the H2020 Periodic Report Template. The Cooperation Tool will be used to submit the data from the partner to the Coordinator, once the operation is complete. The operation is triggered by a notification that is generated and sent to partners when approaching the end of each accounting period, as a reminder for the submission of expenses account and explanations.

Costs to be eligible for reimbursement must be actually incurred by the beneficiary during the action duration, entered as eligible costs in the estimated budget of the action, connected to the action. Moreover, they are to be identifiable and verifiable. Categories of costs include (but are not limited to): personnel costs, travel, durable equipment, other goods and services, subcontracting, accordingly with the project needs and the content of budget reported in the grant agreement. The Coordinator will follow-up, collect, and check information following the notification issued by the tool. Beneficiaries are responsible for the prompt delivery and correctness of the financial figures provided.

Following the submission, the Coordinator might send to the beneficiaries' requests of clarification or comments based on the reported expenses account. These communications are executed via email. Once the clarifications are sent, and possible modifications are implemented, the interim periodic report is ready to be completed and introduced to the governing bodies of the action, as required.

By the end of each Reporting Period the Beneficiaries will have to draft and submit the Financial Statement via the Participant Portal of the European Commission. This process is facilitated by the use of the CooperationTool which is supporting Partners with a summary of their financial reporting along the relevant Internal Accounting Periods. Beneficiaries must fill out the individual financial statement and then sign and formally submit it to the Coordinator. The Coordinator has the responsibility of consolidating costs figures received from the partners and the relevant explanations into the financial section of the periodic report to be then uploaded in the Participant Portal.

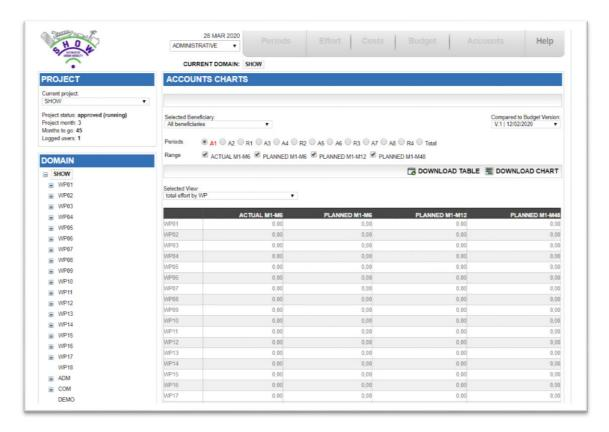


Figure 8: CooperationTool for financial reporting.

To ensure the understanding from the whole Consortium of the activities to be performed for financial and administrative reporting, the Coordinator will organize one training session to be delivered at the beginning of the action, in order to illustrate the fundamentals to input all relevant data into the tool. The training session may be delivered by live webinars. This would ensure smoother and more effective data collection for reporting throughout the whole duration of the action.

#### 5.8.2 Periodic Reports

There are three official reporting periods in SHOW. The official reporting periods will end with the submission of a periodic report to the European Commission. The different components of the periodic reports need to be submitted at once (single submission system), and within 60 days of the end of the reporting period.

The reporting periods are:

- RP1: from month 1 to month 18
- RP2: from month 19 to month 36
- RP3: from month 37 to month 48

A periodic report is composed of two main reports:

- Technical report
- Financial report

D14.1: SHOW Project Management Plan, Quality Assurance & Risk Assessment Plan

In the last Periodic Report, there will be an additional section on the overview of results, conclusions of the Action and the socio-economic impact of the Action.

#### 5.8.2.1 Periodic Reports

The Project Coordinator (UITP) in collaboration with the Technical Manager (CERTH/HIT) will be responsible for submitting the periodic report to the European Commission. The Project Coordinator will circulate a template "Partner Template" to all partners to collect the necessary information, in order to compile the Technical Report. The template will be similar to the one for Internal Reporting described in Section 5.1, but will cover the whole Reporting Period instead of six months. The template will be made available 70 days before each Periodic Report is due, as it may be subject to small changes from one periodic reporting period to the other. Partners will have 40 days to complete the Template and return it to the Project Coordinator who will perform the check and validation and iterate the process as needed until the submission date. At the same time the Project Coordinator will send to the WPL their "WPL Template". This "WPL Template" is a summary of all the work done in the Work Packages. It is key that partners who are also WPL submit both templates as there is information in the "Partner Template" that concerns each partner institution and not the WP.

#### 5.8.2.2 The Financial Report

The Financial Report is distinct from the Technical Report insofar as each partner will need to complete individual financial statements online.

#### **Personnel Costs**

- All personnel whose time is claimed on the grant should be recording the time they spend working on SHOW in a time recording system (e.g. timesheet, see the Template given as a model by the European Commission).
- The following information will need to be added to each staff member's cost claim:
   a brief description of the activities they carried out, the work package(s) and the amount of Person Months associated with these activities.
- A beneficiary can only claim time from staff that is effectively employed by their organization.

For further information on Personnel Costs, refer to the Grant Agreement Article 6.2 A. (pp.19-23).

#### **Other Direct Costs**

- Travel costs and related subsistence allowance are eligible if they are in line with a beneficiary's usual practices on travel.
- Furthermore, only trips that are directly linked with SHOW are eligible (e.g. annual projects meetings, WP meeting, conference in which SHOW and/or its results are presented, etc.).
- Equipment, goods, services, and consumable costs are eligible only if they are purchased and used specifically for SHOW E.g. Computers, Tablets, etc. are typically rejected because they are not exclusively used for the project, and therefore considered as being covered by the 'Indirect Costs'.

- Only the depreciation cost of equipment is eligible (not the full purchasing price).
- All 'Other Direct Costs' will need to be broken down when reported online.

For further information on Other Direct Costs, refer to the Grant Agreement Article 6.2 D. (pp.23-25).

#### 5.8.3 Amendments

Though deviations vs Annex 1– technical and financial – will be reported in the periodic reports, a specific process will be administered on a yearly basis in the project respectively. The goal will be to reflect all requests for deviations, communicate to the PO so that he responds which of them adhere to official amendments or not.

The process will be triggered and organized centrally by UITP through the CooperationTool, via the following table once a year (unless an extraordinary urgent/blocking case arises). Consolidation and communication to the EC will be held by the UITP.

Prior to any consolidation and communication to the EC, the PMT in first place and in turn the PCG will review the beneficiaries request and may accept or not the request. If accepted, will move forward to the next phase which is the inclusion in the consolidated table for the EC.

Table 9: Indicative table for deviation/amendment requests.

Request ID	Request descript ion	Initial state	Justific ation	Relevan t Activity/ WP	Initiator benefici ary	Affected benefici aries	Expecte d impact

#### 5.9 Corrective and preventive actions

The formal description of the procedure is given below.

- 1. The PMT identifies need for corrective actions (i.e. could be originated also from a beneficiary/CG request).
- 2. The Coordinator notifies the PMT, the PCG (if not the initiator) and the respective SP and WP leader. The relevant request is documented in the appropriate form of **Appendix VIII**.
- 3. The WP leader discusses the issue with the respective Activity leader and beneficiary and comes up with the proposed solution. The proposal on corrective action is also using **Appendix VIII** form.
- 4. The solution is communicated to the PTM and is forwarded to the PCG via the Coordinator.
- 5. The PCG decides on the matter. The decision shall be documented according to the template of **Appendix IX**. The Coordinator sends this to all involved and checks that the actions decided are implemented. If the corrective action adheres to an amendment, the process described in the previous section is followed.

## 6 Quality assurance processes and principles

#### 6.1 Quality policy

Quality planning is an integral part of management planning. As a pre-requisite to its preparation, the Quality Manager has reviewed all requirements in order to determine the necessary activities that need to be planned. This Quality Plan has been prepared early in the project in order to demonstrate and provide the Consortium with the assurance that:

- a) the contract requirements and conditions have been reviewed;
- b) effective quality planning has taken place;
- c) the quality system is appropriate.

The Consortium quality policy is as follows:

- To implement and maintain a quality system according to ISO 9001:2015.
- To identify for all involved their responsibilities regarding quality.
- To ensure that all Deliverables and other tangible outcomes comply with the contract.

To ensure relevance of the quality plan during the project lifespan, the Quality Manager will conduct quality reviews, throughout the duration of the contract and when contractual changes occur. The Quality Manager shall ensure that the quality plan is available to all concerned and that its requirements are met.

Quality assurance is cross-cutting to all distinct processes that are identified in this and the previous chapter (Key project management processes). The responsible Partners for ensuring that the required activities are carried out according to the principled defined are recognized in each corresponding chapter.

#### 6.2 Quality System Review

The Quality System is to be reviewed within the Project Core Group meetings. In subsequent reviews the following will be taken into account:

- the results from project audits;
- the results from internal audits;
- the official project Deliverables (reports and prototypes);
- the corrective action requests;
- the preventive actions taken/proposed;
- any project prototype/solution deficiencies and subsystems/parts problems;
- project participants staff training and adequacy for the tasks undertaken;
- level of used resources per category and adequacy of spent resources for the particular task/activity.

Decisions on the above shall be discussed at Project Core Group meeting, will be minuted and will encompass:

- Level of satisfaction with the audits, corrective actions and the results of complaints;
- Requirements for further auditing or more corrective actions:

An agenda of such a meeting may include indicatively the following topics:

1. Results of Internal Audits

- 2. Corrective actions requests received
- 3. Equipment deficiencies
- 4. Defects in prototypes / solutions/ demonstrators/ deliverables
- 5. Complaints
- 6. Results of external audits
- 7. Supplier problems
- 8. Health and Safety
- 9. Training including needs and resources
- 10. Preventive actions
- 11. Review of quality policy and objectives
- 12. Introduction of new quality plans

Records to be kept are the minutes of the meeting which are to record those attending and the summary of the points raised/resolved. The records are to be produced and archived by the Quality Manager.

#### 6.3 Deliverables preparation guidelines

All project results are materialized through a total of 82 Deliverables that have to be submitted to the European Commission during the SHOW lifespan.

To ensure optimal, smooth and timely delivery of every Deliverable, as well as homogeneous presentation, this section defines the structure, the layout of project report Deliverables as well as the procedure to be used for their development. The list of Deliverables to be generated in this project is available in section 1.3.2 of Annex 1 (part A) of GA (p.96), whilst they are also repeated in Appendix II of the current document.

#### 6.3.1 Deliverable type and confidentiality levels

The Deliverables are classified according to the following types.

Table 10: Deliverable type references.

Reference	Meaning	Description
R	Report	Document, report (excluding the periodic and final reports)
DEM	Demonstrator	Demonstrator, pilot, prototype
DEC	N.A.	Websites, patents filing, press & media actions, videos, etc.
ETHICS	Ethics	Ethics requirement
ORDP	Open Research Data Pilot	Data to be provided to the Open Research Data Pilot
OTHER	N.A.	Software, technical diagram, etc.

The following document confidentiality categories are defined for SHOW project.

Table 11: Deliverable Confidentiality Level References.

Reference	Meaning	Description
PU	Public	Fully open, e.g. web
СО	Confidential	Confidential, only for members of the consortium (including the Commission Services)

#### 6.3.2 File naming convention

The Deliverable file naming will follow the convention below.

"SHOW D.No short name VERSION STATUS.extension"

Table 12: Deliverable file naming convention.

Element	Naming convention	Case
SHOW	Standard initiating element	Upper
Document ID	<ul> <li>"D" for deliverable, together with its ID number (e.g. D14.1), as defined in the G.A.</li> <li>"Periodic report" for interim reports to the European Commission.</li> <li>"Final report" for the final report to the European Commission.</li> <li>"ID &amp; Type of meeting" Agenda" for meeting agendas.</li> <li>"ID &amp; Type of meeting" Agenda" for meeting minutes.</li> <li>"Task_IR" for the internal reports.</li> <li>"PR" for the peer review report of Deliverable.</li> </ul>	Upper
Short name	Short name of the deliverable/meeting/report	Lower
VERSION	The document major and minor version numbers	Upper/ Lower
STATUS	One of {DRAFT, FINAL, SUBMITTED, APPROVED}	Upper
Extension	The filename extension	Lower

The objective of the naming convention is to simplify and to make the identification of a document produced by the project self-explanatory. This naming convention is applicable to the official documents defined in the Grant Agreement and in the DoA (Deliverables, Periodic and Final reports to the European Commission), as well as to internal documentation of the project (i.e. that one related to project meetings, internal reports, etc.). The document naming convention is formed by the above elements, separated by "\_". For instance, the first draft version of this document in PDF format is SHOW\_D14.1\_Project Management Plan\_0.1\_DRAFT.pdf.

SUBMITTED status is applied to documents that have been formally delivered to the EC.

APPROVED status is applied to documents that have been formally delivered to the EC and accepted by the EC's reviewers in a review process.

#### 6.3.3 Deliverables format & layout

All project report documentation (of any type) will use the templated produced by the project. These can be found in the SHOW Cooperation Tool domain in the "COM/TEMPL" folder. The key ones are annexed to this Deliverable. The dissemination related ones will be annexed to the WP15 respective Deliverables.

All the 82 official Deliverables to be submitted to the EC should be formatted according to the Deliverable template of Appendix I of this document. This template is also available in the CooperationTool. The template provides a Deliverable structure and specifies formatting for the most commonly used elements of the Deliverable report.

The partners responsible for the Deliverable are required to ensure that before releasing the first Deliverable draft to partners, it is in the correct template and specified format. The Quality Manager is the final responsible for conforming this consistency.

Apart from that, Deliverables should follow the rules and avoid some frequent mistakes, as listed below:

- Deliverables should have the quality of a book.
- Deliverables should include all the outcomes of all associated tasks to them. It is
  upon the responsibility of the Main Author (as assigned in the DoA) to collect from
  other beneficiaries their input, evaluate their quality and, if needed, ask for revised
  versions and critically synthesize them in order to reach the expected goal.
- There is no rule in size of Deliverables; still, excessive verbalism should be avoided. Analytical information that go in depth in one topic should be put in an Annex and only a summary of them should be included in the main body text.
- UK English is the official language of the European Union and, as such, the working language of the Deliverables.
- The standard format to be followed is the one provided in Appendix I.
- Header and footer and headings should follow the pattern of the current Deliverable.
- Acknowledgement to the EC should be included in the cover page, as in the current Deliverable and as follows:



This report is part of a project that has received funding by the European Union's Horizon 2020 research and innovation programme under Grant Agreement number 875530

Frequent mistakes that will be avoided in SHOW are as follows:

- Start with content without purpose nor initial Table of Contents.
- Executive summary looking like introduction or conclusion.
- Purpose looking like introduction.
- Conclusion looking like Executive Summary.
- No logic in the document structure no methodological sequence no relevance to the project.
- Not reflecting a global vision but aggregating different visions from different beneficiaries, without logic.
- Copy / paste plagiarism poor English wrong usage of style.

All official Consortium documents in the previous section, except from the Deliverables, are cumulatively characterised hereafter as Project **Internal Reports (IR)** and follow the template of **Appendix IV.** Whenever applicable, they follow the same rules as defined above for the Deliverables.

Project meeting agendas follow the template of **Appendix VI.** Project meeting minutes follow the template of **Appendix VII**.

#### 6.4 Deliverables quality review and roles

As obvious from the synthesis of the Quality Control Board, each Deliverable will be reviewed:

- 1. By the Quality and Risk Manager (ERTICO)
- 2. By the **Project Coordinator** (UITP),
- 3. By the **Technical & Innovation Manager** (CERTH/HIT),
- 4. By two experts from entities internal to the Consortium, as indicated in Appendix II
- 5. Selectively for some Deliverables, by some of the Advisory Board members depending their know-how and their availability

The peer review template of **Appendix V** will be used for this purpose.

As seen in Appendix II, a series of Deliverables (i.e. the managerial Deliverables including the current D14.1) are excluded from peer review.

#### 6.4.1 The Quality Manager & his responsibilities

The Quality Manager (Dr Nikolaos Tsampieris - ERTICO) is the person who has the authority to manage all quality processes taking place in the project.

Dr Nikolaos Tsampieris is a Senior Manager in ERTICO ITS Europe. He Holds a MEng in Electronics & Computer Engineering, an MSc in Digital Communication Systems and a PhD in Digital Signal Processing Techniques for Communication Systems. Prior to his engagement at ERTICO, he was heading INLECOM IoT and security division and he was the project manager for SELIS, a flagship EU program in T&L. He has served as the International Programs Director at INTRACOM Defence Electronics, and as the General Manager of INFITHEON Technologies overseeing the development of Technologies, Products and execution of European R&D programs and ESA projects and the development of disruptive smart IoT security products. Nikos has, more than twenty-year experience in senior R&D positions, in the areas of Wireless Communication Technologies, Digital Signal Processing for Communication systems, Wireless Sensor Networks (WSN), IoT, embedded Security Systems, and Cryptography. He holds a patent for an Autonomous VSAT System, a patent for an Integrated Security System, a Patent on Content based Routing, and he is a senior visiting Research Fellow at Cranfield University.

His tasks are as follows:

- a. Quality control of all tangible outcomes of the project (i.e. Deliverables, public reports, scheduled demonstrations), according to specifications and time schedule defined in the DoA. In addition, management of all the relevant quality processes in this context (i.e. peer review of Deliverables):
- b. Initiation of action to prevent the occurrence of any non-conformity to quality control processes;
- c. Early recognition of non-conformity, recommendation of solutions, monitoring until problems' resolution and verification of solutions' implementation;

Specifically for Deliverables, the final consolidated review of each Deliverable will be conducted by the Quality Manager. He will be responsible for collecting all feedback from all individual (internal and external) peer reviews, consolidate them in one consolidated form for the author(s) that will be sent to them for finalising their

Deliverable and addressing the comments listed, providing for each revision made according to them an answer, as listed in the peer review template of Appendix V.

During this consolidation process, the Quality Manager should also focus on the following aspects:

- Final verification of document executive summary and document information (ID, WP, authors)
- Respect to the styles and format according to the principles defined in the Deliverable template and in this document.
- Language check

In addition, the Quality Manager is responsible for checking/ensuring that the final Deliverable returned by the author(s) upon the peer review comments are conforming to the consolidated peer review comments and, if not, a proper justification is provided in the author(s) response part of the form.

Also, the Quality Manager is responsible for monitoring the overall process and managing the relevant documentation in the CooperationTool as defined in section 6.6.

#### 6.4.2 Peer Review by internal experts

The internal peer reviewers have to review each Deliverable (they are assigned with according to Appendix II) with respect to the following topics, concluding, finally, whether the Deliverable is accepted or not.

#### **General comments**

- Deliverable contents thoroughness
- -Innovation level
- -Correspondence to project and programme objectives

#### **Specific comments**

- Topic A: Relevance
- Topic B: Response to user needs/requirements/specifications
- Topic C: Methodological framework soundness
- Topic D: Quality of achievements
- Topic E: Quality of presentation of achievements
- Topic F: Deliverable Layout / Spelling / Syntax/ Format

#### The final rating of the Deliverable draft will be marked (by each) as:

- Fully accepted
- Accepted with reservation
- Rejected unless modified as suggested
- Rejected

#### 6.4.3 Peer Review by external experts

Certain *high importance* deliverables will go through an additional external review process by the Advisory Board members in addition to the internal peer review. In

Appendix II, it is defined which Deliverables will be externally peer reviewed by the Advisory Board. As soon as the Deliverable is sent for peer review by the author(s), the Quality Manager is responsible to send it also to the Advisory Board members selected in each case and include their returned comments, in the consolidated peer review form.

The external review, to be conducted by the Advisory Board experts will be requested to focus in addition to the standard elements to the following:

#### Level of innovation

Is the report at the cutting edge of the market?

#### Technical content focused review

- Content with regards to the objectives of the deliverable
- Well-founded argumentation

#### Structure

Logical structure and organisation

#### Clarity and straightforwardness

#### 6.4.4 Review to be conducted by the Technical Management team

In addition to the internal peer reviewers, the technical management team, led by the Technical and Innovation Manager, Dr Evangelos Bekiaris, will also review each Deliverable upon the following principles:

- Technical thoroughness and response/fulfilment of the project objectives.
- Innovation and added value.
- Quality of outcomes presented.

#### 6.4.5 Review by the Project Coordinator and submission

The final stage before submission of the Deliverable is its final check by the project Coordinator (UITP) upon receipt by the author and confirmation by the Quality Manager (ERTICO) that it is ready for submission.

The Coordinator will quickly review the document and if it has no objection, will proceed with the submission of an electronic copy to the EC via the online Funding & Tender Opportunities Portal within the appropriate timeframe and in the necessary format.

UITP will also archive backups and originals; circulation of electronic copies to all project partners via the project CooperationTool (denoting the SUBMITTED and later the APPROVED Deliverables). Upon request, UITP will submit hard copies of deliverables to EC within the appropriate timeframe and in the necessary quantities.

#### 6.5 Deliverable peer review process

The SHOW Consortium has to reach a common understanding that the Deliverables are the tangible outcomes of the project and, as such, they have to be of the highest quality possible. This is upon the responsibility of the Quality Manager and the Project Management Team to convey this message to all beneficiaries and assure that this will be indeed the case in the project duration. The quality processes defined in this document is a control measure towards the achievement of this goal. In this context, Deliverable Author(s) but also peer reviewers have to respect some basic rules and avoid frequent mistakes, as listed in the sections of the current chapter. The exact stepwise process to be followed for the peer review process is as follows:

- The Deliverable Main Author issues the provisional ToC of the Deliverable and uploads in the respective folder of the CooperationTool, 4 months before the final deadline provided in the G.A., notifying the PMT, the respective Activity and WP leader.
- 2. As soon as the ToC is agreed, the Deliverable main Author shares responsibilities among participants/Co-Authors and monitors progress of contributions along with the respective Activity and WP leaders, with a notification to the PMT.
- 3. The Deliverable Main Author, in agreement and collaboration with the other Co-Authors, iteratively and progressively updates purpose, audience and ToC as well as content.
- 4. **Two months before the official deadline of the Deliverable**, a complete draft is sent out by the Deliverable main Author for internal (to the WP) comments and revision with a notification to the PMT.
- 5. **One month before the official deadline of the Deliverable**, the Deliverable lead author uploads the draft Deliverable for peer review in the respective folder of the CooperationTool and notifies respectively the Quality Manager.
- 6. The Quality Manager informs respectively the internal and external peer reviewers as well as the Technical Manager that the peer review process can start, giving 15 calendar days for this.
- 7. All assigned peer reviewers have to return the peer review form with their comments in the given timeframe and the Quality Manager **consolidates** them using the respective form **(Appendix V)** and provides them to the lead author(s).
- 8. The lead author(s) are responsible to return the Deliverable back together with their response to the comments in one week time (Appendix V) acknowledging to the Quality Manager and the whole PMT.
- 9. The Quality Manager checks conformity in two calendar days and acknowledged the Coordinator.
- 10. The Coordinator reviews in one calendar day and proceeds with submission, acknowledging to the whole Consortium the submission of the Deliverable.

If a non-conformity issue is noticed in steps 9 and/or 10, the Quality Manager/Coordinator request the author(s) for corrective actions before closing the Deliverable.

#### 6.6 Monitoring and List of Deliverable Reviewers

The deliverable preparation and review process will be continuously monitored by the Quality Manager, as mentioned in section 6.4.1, to ensure the timeline is kept and the risks are minimised. In order to keep deadlines and deliverables status up to date, there will be a working document on the CooperationTool, that will keep up to date information regarding Deliverables due dates, reviewers assigned to them, status of peer review completion and submission. The Quality Manager (ERTICO) will manage and monitor this working document in continuous collaboration with the deliverable leaders.

#### 6.7 Common s/w and tools

The main software tools and standards have been defined as follows for the project (for common use):

- Operating Systems: Windows 8, 10, Mac OS X 10.10 or later, Linux stable distros
- MS Office 2010 or later for
  - Textual Deliverable (MS-Word)

- Textual Deliverable support, cost statements (MS-EXCEL)
- Transparencies, Slides, Posters (MS-POWERPOINT)
- Google Docs and OneDrive (latest version)
- GoToMeeting (latest version)
- GoToWebinar (latest version)
- CooperationTool (latest version)
- Microsoft Teams (latest version)
- Microsoft SharePoint (latest version)
- All operating systems and tools compliable with the aforementioned

## 7. Project Risk Management

The work on risk identification commenced during the proposal preparation phase and it has continued since then as it is a key task for the SHOW Project. All project governance related risks and mitigation measures.are and will be addressed as part of the Risk Management procedure of the project.

The Risk Management procedure defines how risks will be identified, assessed, controlled and communicated upon the following methodology:

- Identify the risks that could affect the project (threats and opportunities). Risks are
  recorded in the current Risk Management Plan that is updated on annual basis
  through the form provided in Appendix III. New risks can be added at any time
  during the project life-time and can be included in the risk register accessible to all
  project partners.
- 2. Assess the risks in terms of their probabilities, impact and proximity (the likelihood of the risk happening and the impact of the risk on the project if it happens).
- **3. Plan** the specific responses to the threats (to help reduce or avoid the threat), and/or opportunities (to maximize the opportunities) if the risks happens.
- **4. Implement** the planned responses if risks occur, appoint Risk owners and Risk actions.

Those four interlinked elements are constantly monitored by the Quality and Risk Manager (ERTICO) and communicated by the Project Coordinator to ensure an effective communication among the Consortium members and EC through:

- Update of the risk register (internally with the contribution of all Activity leaders and then in the respective table of the Participant Portal)
- o Regular status reports in Periodic Reports on 6 month basis
- Annual formal project risk assessment (tackling management and strategic risks; not technical ones)
- Lessons learnt log/report

Table 13 below presents a first list of strategic and management risks which could pose a threat to the SHOW project in fully achieving one or more of its objectives, and a corresponding mitigation strategy for each of these risks. As mentioned above, those will be revisited in the context of the risk assessment plan.

Table 13: Risks at project level.

Risk No	Description of risk	Impact	Proposed risk-mitigation measures
1	Defaulting partners	Major	Consortium encompasses multiple OEM's and operators (even at pilot site level), research performers, Cities and Authorities (including over 60 connected through LoS and ready to enter the Consortium - if needed) minimizes the risks of defaulting Partners or Parties leaving the Consortium
2	Delays due to failing partners	Major	The buffer of 25 months for pilot performance for 12 months real-life scenario is expecting to absorb any occurring delays. SHOW Risk Management comprises a combination of tools and processes that identify

Risk No	Description of risk	Impact	Proposed risk-mitigation measures
			monitor and help creating an answers to the risks.
3	Conflicts in the consortium	Major	PMT and PCG will maintain constant and open communication channels to ensure that no conflicts will occur, or in case they do to ensure adequate mediation and resolve between the conflicting partners according to the set procedure.
4	Consortium agreement negotiation. One or more beneficiary do not agree and sign the consortium agreement.	Moderate	The Consortium Agreement has been negotiated at great length and partners have or are about to sign it.
5	Contact person change, project manager or WP leader change	Moderate	Project Participants are large Organizations and reputable entities and business continuity is ensured to a large extent. The Project Management Team is continuously monitoring for such changes to ensure continuity.
6	Delays in processing payments e.g. due to lack of sufficient information from partners	Moderate	Project Coordinator will minimise such occurrences by ensuring timely collection of all (not only financial) information from the partners.
7	Delays in submitting deliverables and reports	Moderate	Through the set procedure regarding Deliverables preparation and submission such delays (if any) will be kept to a minimum.
8	Deliverables do not achieve the expected quality	Major	Through the set quality procedure regarding Deliverables preparation and submission such occurrences (if any) will not materialise.
9	Ineffective collaboration among work packages	Mode rate	SP leaders will ensure that WP leaders will collaborate effectively at SP level, and report to the Project Management Team and the Project Core Group any collaboration issues so that they can intervene if needed.

The project risk assessment will be conducted by ERTICO on an annual basis tackling management and strategic risks. It should not be confused with the technical risk assessment that will be conducted by the Technical Manager in the context of A4.6: Risk assessment and will be addressed in dedicated Deliverables of WP4. In the context of this, a number of 25 risks have been already recognised and listed including their mitigation strategies in the G.A. and they will be reviewed systematically during the project.

#### 8. Conclusions

The current document stands for D14.1: SHOW Project Management plan, Quality Assurance & Risk Assessment Plan. Some of the sections in this document will be updated in D14.4: SHOW Project Management, Quality Assurance & Risk Assessment Plan first update due for M18 and D14.5: SHOW Project Management, Quality Assurance & Risk Assessment Plan second update due for M30 in order to appropriately reflect changes in project governance, operational, quality and risk processes as well as to capture corrective actions undertaken, if any, in order to meet the project plan. Still, the core of the Deliverable will remain valid throughout the project duration.

The project Inception Report that will be delivered in the first 6 months of the project should be seen as complementary to this Deliverable.

# References

1. SHared automation Operating models for Worldwide adoption (SHOW) Grant Agreement 875530, Innovation Action, Innovation and Networks Executive Agency, European Commission.

# Appendix I – Deliverable template



# SHared automation Operating models for Worldwide adoption

# **SHOW**

**Grant Agreement Number: 875530** 

**Del.ID: Deliverable title** 



This project has received funding from the European Union's Horizon 2020 Research and Innovation Programme under grant agreement no 875530

# Legal Disclaimer

The information in this document is provided "as is", and no guarantee or warranty is given that the information is fit for any particular purpose. The above-referenced consortium members shall have no liability to third parties for damages of any kind including without limitation direct, special, indirect, or consequential damages that may result from the use of these materials subject to any liability which is mandatory due to applicable law. © 2020 by SHOW Consortium.

This report is subject to a disclaimer and copyright. This report has been carried out under a contract awarded by the European Commission, contract number: 875530. The content of this publication is the sole responsibility of the SHOW project.

# **Executive Summary**

This is the section, where an overview of the Deliverable content is provided. The outline of the specific goals and achievements have to be added in short.

# **Document Control Sheet**

Start date of project:	01 January 2020	
Duration:	48 months	
SHOW Del. ID & Title:	e.g. Deliverable 14.1: SHOW Project Management Plan, Quality Assurance and Risk Assessment Plan	
Dissemination level:	As defined in the G.A. E.g. PU (for Public), CO (for Confidential), etc.	
Work package:	e.g. WP14	
Lead authors:	e.g. Guido di Pasquale (UITP)	
Other authors involved:	e.g. Evangelos Bekiaris (CERTH/HIT), Nikolaos Tsampieris (ERTICO)	
Internal Reviewers:	According to Appendix II	
External Reviewers:	According to Appendix II	
Due submission date:	DD/MM/YYYY (Mx)	
Actual submission date:	DD/MM/YYYY (Mx)	
Status:	DRAFT; FINAL; SUBMITTED; APPROVED	
File Name:	SHOW_ Del.ID_Short name_version_lead author e.g. SHOW D14.1_Project Management	
	Plan_v1_Status	

# **Document Revision History**

Version	Date	Reason	Editor
0.1	DD/MM/YYYY	e.g. Table of	e.g. Guido di
		Contents for	Pasquale (UITP)
		feedback.	
1.0	DD/MM/YYYY	Version sent for	
		internal peer review.	
2.0	DD/MM/YYYY	Peer reviewed	
		version sent for	
		submission.	

# **Table of Contents**

Del. Official Title as in G.A	Error! Bookmark not defined.
Executive Summary	67
Table of Contents	69
List of Tables	70
List of Figures	71
Abbreviation List	72
1. Introduction	73
1.1 Purpose of the document	73
1.2 Intended Audience	73
1.3 Interrelations	73
Methodological Approach	74
3. Main Chapter of the Deliverable	75
3.1 Heading 2	75
3.1.1 Heading 3	75
4. Main Chapter of the Deliverable	76
5. Main Chapter of the Deliverable	77
6	78
4 Conclusions	79
References	80
Appendix I	81
Appendix II	82

# **List of Tables**

Table	1: Caption of	table	76
rabie	i. Caption of	table	1

# **List of Figures**

Figure 1: Caption of Figure (similarly for diagrams, pictures, etc. but creating a dedicated list of elements at the frontal part of the Deliverable).......76

# **Abbreviation List**

Abbreviation	Definition

#### 1. Introduction

#### 1.1. Purpose and structure of the document

The goal of the document in 2-3 sentences. Also, a summary of the content of the main Chapters of the Deliverable has to be added.

#### 1.2. Intended Audience

Type of Audience addressed (e.g. developers, stakeholders, etc.) - internal & external to the Consortium – and why the document would prove useful to them.

#### 1.3. Interrelations

Which are the internal interrelations to other WPs/Activities. Or, also, which are the external interrelations; to platforms, initiatives, etc.

#### 2. Methodological Approach

If applicable to the Deliverable; not applicable for Managerial deliverables.

#### 3. Main Chapter of the Deliverable

- 3.1 Heading 2
- 3.1.1 Heading 3
- 3.1.1.1 Heading 4

#### 4. Main Chapter of the Deliverable

Table 14: Caption of table.

Label	Label	Label	Label



Figure 9: Caption of Figure (similarly for diagrams, pictures, etc. but creating a dedicated list of elements at the frontal part of the Deliverable).

#### **5. Main Chapter of the Deliverable**

6. ...

#### 7. Conclusions

#### References

Using APA reference guide for references

https://libguides.murdoch.edu.au/APA/all

#### Appendix I

#### **Appendix II**

#### Appendix II - Deliverables list, delivery month and assigned peer reviewers

Del. ID	Deliverable name	WP ID	Author	Delivery date	1 <sup>st</sup> Reviewer	2 <sup>nd</sup> Reviewer	Additional review by the Advisory Board	Delivery date of peer review version from authors	Peer review time slot for peer reviewers
D1.1	Ecosystem actors' needs, wants & priorities & user experience exploration tools	WP1	VEDECOM	M6 (30 June 2020)	DLR	VTI		M5 (31 May 2020)	1-15 June 2020
D1.2	SHOW Use Cases	WP1	CERTH	M9 (30 September 2020)	NAVYA	MOVIA		M8 (31 August 2020)	1-15 September 2020
D1.3	Stakeholder & travellers needs evolution through Pilots	WP1	VEDECOM	M42 (30 June 2023)	DLR	VTI		M41 (31 May 2023)	1-15 June 2023
D2.1	Benchmarking of existing business / operating models & best practices	WP2	IESTA	M9 (30 September 2020	VUB	VEDECOM		M8 (31 August 2020)	1-15 September 2020
D2.2	Proposed business / operating models & mapping to UCs and Pilot sites	WP2	T-Systems	M12 (31 December 2020)	KEOLIS	Wiener Linien		M11 (30 November 2020)	1-15 December 2020
D2.3	First version of validated business/ operating models	WP2	VEDECOM	M30 (30 June 2022)	RISE	ID4CAR		M29 (31 May 2022)	1-15 June 2022
D2.4	Final validated business / operating	WP2	VEDECOM	M44	E-TRIKALA	CTLUP		M43	1-15 August 2023

Del. ID	Deliverable name	WP ID	Author	Delivery date	1 <sup>st</sup> Reviewer	2 <sup>nd</sup> Reviewer	Additional review by the Advisory Board	Delivery date of peer review version from authors	Peer review time slot for peer reviewers
	models			(31 August 2023)				(31 July 2023)	
D2.5	Scalability and transferability of business / operating models	WP2	Bax & Company	M44 (31 August 2023)	EUROCITIES	LINKS		M43 (31 July 2023)	1-15 August 2023
D3.1	Analysis report on legal, regulatory, institutional frameworks	WP3	AUSTRIATECH	M12 (31 December 2020)	DLR	IDIADA		M11 (30 November 2020)	1-15 December 2020
D3.2	SHOW Ethics manual & Data Protection Policy	WP3	VTI	M5 (31 May 2020)	VTT	TNO		M4 (30 April 2020)	1-15 May 2020
D3.3	Recommendations for Adapting Regulatory and Operational Strategies for CCAV deployment at Local and Regional Level		EUROCITIES	M30 (30 June 2022)	ERTICO	UITP	V	M29 (31 May 2022)	1-15 June 2022
D3.4	SHOW updated Ethics manual & Data Protection Policy and Data Privacy Impact Assessment	WP3	VTI	M12 (31 December 2020)	VTT	TNO		M11 (30 November 2020)	1-15 December 2020
D3.5		WP3	VTI	M24 (31 December 2021)	CERTH/HIT	ERTICO		M23 (30 November 2021)	1-15 December 2021

Del. ID	Deliverable name	WP ID	Author	Delivery date	1 <sup>st</sup> Reviewer	2 <sup>nd</sup> Reviewer	Additional review by the Advisory Board	Delivery date of peer review version from authors	Peer review time slot for peer reviewers
	Data Privacy Impact Assessment								
D4.1	Open modular system architecture and tools - first version		ICCS	M12 (31 December 2020)	EAB	BOSCH		M11 (30 November 2020)	1-15 December 2020
D4.2	SHOW dashboard	WP4	RISE	M17 (31 May 2021)	CERTH/HIT	TRANSDEV		M16 (30 April 2021)	1-15 May 2021
D4.3	Open modular system architecture – second version		iccs	M24 (31 December 2021)	EAB	BOSCH		M23 (30 November 2021)	1-15 December 2021
D4.4	Open modular system architecture – third version	WP4	iccs	M36 (31 December 2022)	EAB	BOSCH		M35 (30 November 2022)	1-15 December 2022
D5.1	SHOW Big Data Collection Platform and Data Management Portal	WP5	CERTH	M12 (31 December 2020)	RISE	DTU		M11 (30 November 2020)	1-15 December 2020
D5.2		WP5	CERTH	M18 (30 June 2021)	AVL	VIF		M17 (31 May 2021)	1-15 June 2021
D5.3	CCAM enhanced services based on Big Data and Al		DTU	M30 (30 June 2022)	AIT	FZI		M29 (31 May 2022)	1-15 June 2022

Del. ID	Deliverable name	WP ID	Author	Delivery date	1 <sup>st</sup> Reviewer	2 <sup>nd</sup> Reviewer	Additional review by the Advisory Board	Delivery date of peer review version from authors	Peer review time slot for peer reviewers
D5.4	Final big data platform, tools and Al services	WP5	CERTH	M40 (30 April 2023)	RISE	DTU		M39 (31 March 2023)	1-15 April 2023
D6.1	SHOW Marketplace and services – first version	WP6	CERTH	M22 (31 October 2021)	TRANSDEV	RNV		M21 (30 September 2021)	1-15 October 2021
D6.2	SHOW Marketplace and services – second version	WP6	CERTH	M30 (30 June 2022)	VEDECOM	SWARCO		M29 (31 May 2020)	1-15 June 2022
D6.3	SHOW Marketplace and services – final version	WP6	CERTH	M40 (30 April 2023)	ATE	ITML		M39 (31 March 2023)	1-15 April 2023
D7.1	AV demonstrators first version	WP7	NAVYA	M16 (30 April 2021)	TECNALIA	CERTH/HIT		M15 (31 March 2021)	1-15 April 2021
D7.2	Optimal control and handover strategies	WP7	ICCS	M18 (30 June 2021)	NAVYA	EASYMILE		M17 (31 May 2021)	1-15 June 2021
D7.3	Interfaces to non- equipped participants	WP7	CERTH	M22 (31 October 2021)	VALEO	NAVYA		M21 (30 September 2021)	1-15 October 2021
D7.4	AV final demonstrators	WP7	NAVYA	M24 (31 December 2021)	CERTH/HIT	TRANSDEV		M23 (30 November 2021)	1-15 December 2021
D8.1	Criteria catalogue and solutions to assess	WP8	AIT	M16	TNO	ATE		M15	1-15 April 2021

Del. ID	Deliverable name	WP ID	Author	Delivery date	1 <sup>st</sup> Reviewer	2 <sup>nd</sup> Reviewer	Additional review by the Advisory Board	Delivery date of peer review version from authors	Peer review time slot for peer reviewers
	and improve physical road infrastructure			(30 April 2021)				(31 March 2021)	
D8.2	Solutions for onsite digital and Communication infrastructure	WP8	CEA	M20 (31 August 2021)	VIF	JRC		M19 (31 July 2021)	1-15 August 2021
D8.3	Solutions for collaborative TM	WP8	SWARCO MIZAR	M24 (31 December 2021)	LINKS	ATE		M23 (30 November 2021)	1-15 December 2021
D9.1	Evaluation framework	WP9	VTI	M6 (30 June 2020)	TNO	CERTH/HIT		M5 (31 May 2020)	1-15 June 2020
D9.2	Pilot experimental plans, KPIs definition & impact assessment	WP9	VTI	M11 (30 November 2020)	JRC	VTT		M10 (31 October 2020)	1-15 November 2020
D9.3	Pilot experimental plans, KPIs definition & impact assessment framework for final demonstration round	WP9	VTI	M22 (31 October 2021)	JRC	VTT		M21 (30 September 2021)	1-15 October 2021
D9.4	Users engagement and co-creation initiatives	WP9	EPF	M42 (30 June 2023)	MOVIA	SITOWISE		M41 (31 May 2023)	1-15 June 2023
D10.1	Simulation scenarios and tools	WP10	FZI	M10 (31 October 2020)	VIF	NTUA		М9	1-15 October 2020

Del. ID	Deliverable name	WP ID	Author	Delivery date	1 <sup>st</sup> Reviewer	2 <sup>nd</sup> Reviewer	Additional review by the Advisory Board	Delivery date of peer review version from authors	Peer review time slot for peer reviewers
								(30 September 2020)	
D10.2	Pilot guiding simulation results	WP10	NTUA	M18 (30 June 2021)	TNO	VTI		M17 (31 May 2021)	1-15 June 2021
D10.3	Requirements for AV fleets operation simulation suite and first evidence on pilot results based simulations for impact assessment		NTUA	M30 (30 June 2022)	VTT	FZI		M29 (31 May 2020)	1-15 June 2022
D10.4	Pilot results based simulations for impact assessment		NTUA	M44 (31 August 2023)	VUB	IDIADA		M43 (31 July 2023)	1-15 August 2023
D10.5		WP10	VIF	M46 (31 October 2023)	ICCS	JRC		M45 (30 September 2023)	1-15 October 2023
D11.1	Technical validation protocol	WP11	IDIADA	M18 (30 June 2021)	VALEO	IRIZAR		M17 (31 May 2021)	1-15 June 2021
D11.2	Demos safety, reliability and Robustness validation and commissioning		JRC	M22 (31 October 2021)	NAVYA	OBJECTIVE		M21 (30 September 2021)	1-15 October 2021

Del. ID	Deliverable name	WP ID	Author	Delivery date	1 <sup>st</sup> Reviewer	2 <sup>nd</sup> Reviewer	Additional review by the Advisory Board	Delivery date of peer review version from authors	Peer review time slot for peer reviewers
D11.3	Pre-demo evaluation activities	WP11	FEV	M24 (31 December 2021)	CERTH/HIT	UITP		M23 (30 November 2021)	1-15 December 2021
D12.1	SHOW CCAV demonstrators progress	WP12	EUROCITIES	M34 (31 October 2022)	CERTH/HIT	UITP	V	M33 (30 September 2022)	1-15 October 2022
D12.2	French CCAV demonstrators	WP12	VEDECOM	M42 (30 June 2023)	DLR	MOVIA		M41 (31 May 2023)	1-15 June 2023
D12.3	German CCAV demonstrators	WP12	DLR	M42 (30 June 2023)	ATE	ID4CAR		M41 (31 May 2023)	1-15 June 2023
D12.4	Austrian CCAV demonstrators	WP12	AUSTRIATECH	M42 (30 June 2023)	EMT	SITOWISE		M41 (31 May 2023)	1-15 June 2023
D12.5	Swedish CCAV demonstrators	WP12	RISE	M42 (30 June 2023)	GTT	STIB		M41 (31 May 2023)	1-15 June 2023
D12.6	Madrid CCAV demonstrators	WP12	TECNALIA	M42 (30 June 2023)	KTC	FEV		M41 (31 May 2023)	1-15 June 2023
D12.7	Satellite CCAV demonstrators	WP12	SITOWISE	M42 (30 June 2023)	RISE	VEDECOM		M41 (31 May 2023)	1-15 June 2023
D12.8	Follower sites multiplication plans and actions	WP12	EUROCITIES	M44 (31 August 2023)	E-TRIKALA	IRF	V	M43 (31 July 2023)	1-15 August 2023

Del. ID	Deliverable name	WP ID	Author	Delivery date	1 <sup>st</sup> Reviewer	2 <sup>nd</sup> Reviewer	Additional review by the Advisory Board	Delivery date of peer review version from authors	Peer review time slot for peer reviewers
D12.9	Real life demonstrations pilot data collection and results consolidation	WP12	VTT	M44 (31 August 2023)	CERTH/HIT	NTUA		M43 (31 July 2023)	1-15 August 2023
D13.1	SHOW impact assessment on road safety	WP13	NTUA	M44 (31 August 2023)	TNO	VTT	V	M43 (31 July 2023)	1-15 August 2023
D13.2	SHOW impact assessment on traffic efficiency, energy and environmental impact assessment	WP13	TNO	M44 (31 August 2023)	SWARCO	CERTH/HIT		M43 (31 July 2023)	1-15 August 2023
D13.3	SHOW impact assessment on society	WP13	Bax & Co	M44 (31 August 2023)	UITP	EPF	√	M43 (31 July 2023)	1-15 August 2023
D13.4		WP13	CTLUP	M44 (31 August 2023)	SWARCO	LINKS		M43 (31 July 2023)	1-15 August 2023
D13.5		WP13	DLR	M44 (31 August 2023)	AVL	VEDECOM		M43 (31 July 2023)	1-15 August 2023
D13.6		WP13	VUB	M46 (31 October 2023)	CERTH/HIT	VTI		M45 (30 September 2023)	1-15 October 2023

Del. ID	Deliverable name	WP ID	Author	Delivery date	1 <sup>st</sup> Reviewer	2 <sup>nd</sup> Reviewer	Additional review by the Advisory Board	Delivery date of peer review version from authors	Peer review time slot for peer reviewers
D14.1	SHOW Project Management, plan Quality Assurance & Risk Assessment Plan	WP14	UITP	M3 (31 March 2020)	N/A (internal feedbacellected from Team)	back will have been the Management		M2 (29 February 2020)	1-15 March 2020
D14.2		WP14	ERTICO	M6 (30 June 2020	ICCS	TECNALIA		M5 (31 May 2020)	1-15 June 2020
D14.3	DMP – final version	WP14	ERTICO	M24 (31 December 2021)	CERTH/ITI	ICCS		M23 (30 November 2021)	1-15 December 2021
D14.4	SHOW Project Management, Quality Assurance & Risk Assessment Plan first update		UITP	M18 (30 June 2021)		back will have been the Management		M17 (31 May 2021)	1-15 June 2021
D14.5		WP14	UITP	M30 (30 June 2022)	N/A (internal feedb collected from Team)	pack will have been the Management		M29 (31 May 2020)	1-15 June 2022
D15.1		WP15	ERTICO	M6 (30 June 2020	UITP	CERTH/HIT		M5 (31 May 2020)	1-15 June 2020
D15.2	Dissemination material and	WP15	ERTICO	M6	N/A (internal feeds collected by the wh	back will have been nole Consortium)		М5	1-15 June 2020

Del. ID	Deliverable name	WP ID	Author	Delivery date	1 <sup>st</sup> Reviewer	2 <sup>nd</sup> Reviewer	Additional review by the Advisory Board	Delivery date of peer review version from authors	Peer review time slot for peer reviewers
	mechanisms of the project			(30 June 2020				(31 May 2020)	
D15.3	Project video	WP15	ERTICO	M24 (31 December 2021)	N/A (internal feeds collected by the wi	pack will have been nole Consortium)		M23 (30 November 2021)	1-15 December 2021
D15.4	Dissemination and Communication Plan update and activities	WP15	ERTICO	M24 (31 December 2021)	UITP	CERTH/HIT		M23 (30 November 2021)	1-15 December 2021
D15.5	Dissemination material and mechanisms of the project – updated	WP15	ERTICO	M24 (31 December 2021)	N/A (internal feeds collected by the wi	pack will have been nole Consortium)		M23 (30 November 2021)	1-15 December 2021
D15.6	SHOW dissemination and communication activities	WP15	ERTICO	M48 (31 December 2023)	ICCS	VTI		M47 (30 November 2023)	1-15 December 2023
D15.7	Training, replication and transferability activities		IRF	M48 (31 December 2023)	EPF	UITP		M47 (30 November 2023)	1-15 December 2023
D15.8	Standardisation: alignment, contribution and activities	WP15	ERTICO	M48 (31 December 2023)	BOSCH	JRC	V	M47 (30 November 2023)	1-15 December 2023

Del. ID	Deliverable name	WP ID	Author	Delivery date	1 <sup>st</sup> Reviewer	2 <sup>nd</sup> Reviewer	Additional review by the Advisory Board	Delivery date of peer review version from authors	Peer review time slot for peer reviewers
D15.9	Final project video	WP15	ERTICO	M48 (31 December 2023)	N/A (internal feeds collected from Team)	back will have been the Management		M47 (30 November 2023)	1-15 December 2023
D16.1	Market analysis	WP16	EUMO	M12 (31 December 2020)	IESTA	Bax & Co		M11 (30 November 2020)	1-15 December 2020
D16.2	First version of business and exploitation plans	WP16	T-Systems	M30 (30 June 2022)	SENSIBLE	EMT		M29 <sup>°</sup> (31 May 2020)	1-15 June 2022
D16.3	Final business and economic assessment and exploitation plans	WP16	T-Systems	M48 (31 December 2023)	Bax & Co	COMBITECH		M47 (30 November 2023)	1-15 December 2023
D17.1	First issue of best practices and decision making mechanisms for different stakeholder groups	WP17	IESTA	M35 (30 November 2022)	UITP	IRF		M34 (31 October 2022)	1-15 November 2022
D17.2	Best practices for Implementation and application guidelines for Industry, Operators and Cities		IESTA	M46 (31 October 2023)	KEOLIS	BALLERUP	V	M45 (30 September 2023)	1-15 October 2023
D17.3	Cities and Authorities decision making mechanisms	WP17	NTUA	M46 (31 October 2023)	e-TRIKALA	EUROCITIES		M45	1-15 October 2023

Del. ID	Deliverable name	WP ID	Author	Delivery date	1 <sup>st</sup> Reviewer	2 <sup>nd</sup> Reviewer	Additional review by the Advisory Board	Delivery date of peer review version from authors	Peer review time slot for peer reviewers
								(30 September 2023)	
D17.4	CCAV integration in SUMP	WP17	EUROCITIES	M46 (31 October 2023)	UITP	EPF	<b>√</b>	M45 (30 September 2023)	1-15 October 2023
D17.5	SHOW Roadmap towards CCAV implementation in cities and policy recommendations	WP17	UITP	M46 (31 October 2023)	EUROCITIES	IRF	<b>V</b>	M45 (30 September 2023)	1-15 October 2023
D18.1	POPD - H - Requirement No. 1	WP18	VTI	M5 (31 May 2020)		back will have been the Management		M4 (30 April 2020)	1-15 May 2020
D18.2	POPD – Requirement No. 3	WP18	VTI	M5 (31 May 2020)	N/A (internal feeds collected from Team)	pack will have been the Management		M4 (30 April 2020)	1-15 May 2020

#### **Appendix III - Critical risks and mitigation actions**

Risk number	Description of risk	WP number	Proposed risk-mitigation measures
1			
2			
3			
4			
5			
6			
7			
8			
9			
10			
11			
12			
13			
14			
15			
16			
17			
18			
19			
20			
21			
22			
23			
24			
25			

#### Appendix IV - Internal Reports template



### SHared automation Operating models for Worldwide adoption

#### **SHOW**

**Grant Agreement Number: 875530** 

**Internal Report:** "Title of the report"

Work package	WPx: Title
Activity	ActivityX.X: Title
Internal Report	Internal Report name
Author(s)	
Status	Choose an item.
Version	X.X
Document date	00/00/2017
****	This project has received funding from the European Union's Horizon 2020 Research and Innovation Programme under grant agreement no 875530.

96

#### **Document Control Sheet**

Version history table					
Version	Date	Modification reason	Modifier		

#### Excerpt

<Rest items as in Deliverable template>

97

#### Appendix V – Consolidated Peer Review template

## SHared automation Operating models for Worldwide adoption SHOW



**Grant Agreement Number: 875530** 

#### **Consolidated Peer Review Report**

Deliverable No.		Deliverable Title		
Deliverable Authors				
Quality Assurance M	/lanager	Nikolaos Tsampieris (ERTICO)		
Workpackage No.	WPy	Workpackage Title		
Activity No.	Ak.z	Activity Title		
Date of Review:				
File Name:				

#### **REVIEWERS**

Nikolaos Tsampieris (Quality Manager) – ERTICO					
Mr/Ms Y (Quality expert) – Company name					
Mr/Ms Y (Quality expert	t) – Company name				
External Reviewer:					
OVERALL PEER REVI	EW RESULT				
Deliverable is:					
☐ Fully accepted	☐ Accepted with reservation	☐ Rejected unless modified as suggested	☐ Fully rejected		
Please provide an ove (excellent):	erall rating of this deli	verable in a scale fror	m 1 (very poor) to 10		
SUMMARY OF SUGGE	ESTED ACTIONS TO A	AUTHOR(S)			
(Please note that they v	vill be transmitted to the	Author(s) and the Euro	ppean Commission)		
The following changes should be implemented:					
2. Specify missing chapters / subjects:					
3. Required changes on deliverable essence and contents:					
4. Further relevant required improvements:					

#### **COMMENTS OF PEER REVIEWERS**

General comment
Referring to any issue not covered by the particular topics below.
Specific comments
Topic A: Relevance.
Please answer the question: "Is this Deliverable relevant to SHOW and to the particular Activities / WP it covers?"
Reviewer comment
Author(s) response
Topic B: Response to user needs/requirements/specifications (if applicable)
Please examine the correlation of this Deliverable with the relevant user needs/requirements/specifications identified in SHOW, if relevant. "Does the Deliverable cover the prioritised User Needs or is it technology-driven?"
Reviewer comment
Author(s) response
Topic C: Methodological framework soundness
Please comment on the soundness of the methodology followed and how it is explained. "Are the results arbitrary or based upon a clear methodology, involving user tests, expert opinions, etc.?"
Reviewer comment

Author(s) response
Topic D: Quality of achievements
Please comment on the essence of the results. "Are they of high value? Are they what one should expect?"
Reviewer comment
Author(s) response
Topic E: Quality of presentation of achievements
Please comment on the results presentation. "Are the results adequately explained and commented or just listed? Is there a clear and established link between methodology and results?"
Reviewer comment
Author(s) response
Topic F: Deliverable Layout / Spelling / Syntax/ Format
Please comment on the Deliverables layout. "Does it include all necessary Chapters, is it readable, in comprehensive language, etc.?"
Reviewer comment
Author(s) response

#### Appendix VI - Meeting agenda template



## SHared automation Operating models for Worldwide adoption SHOW

**Grant Agreement No 875530** 

Agenda

#### 

Date:	
Venue:	City, Country
Organiser:	
Version:	Draft or Final
Contact Point:	

102

#### dd Month Year

#### Expected participants: ALL partners (or add a Table with participants and affiliation)

Time	Item	Presenter
	Welcome	
	Coffee break	
	Lunch break	
	Coffee break	

Time	Item	Presenter
	Closing of first day	

#### Appendix VII - Meeting minutes template



### SHared automation Operating models for Worldwide adoption SHOW

**Grant Agreement No 875530** 

Date:	dd Month Year
Venue:	City, Country
Issuer:	
Version:	Draft or Final

Meeting m	inutes				
Topic 1 (as	s of the Agenda)				
Topic 2 text					
List of act	ions				
ID	Action	Who	Deadline	Status	Notes

**List of Participants** 

Project meeting agenda

#### **Appendix VIII: Request for Corrective Action**

# SHared automation Operating models for Worldwide adoption SHOW



**Grant Agreement Number: 875530** 

#### **Request for Corrective Action**

WP:	Activity:
Requesting Participant:	
Number of request:	

No	Issue	Reasoning	Proposal for remedy	Deadline for remedy implementation

# SHared automation Operating models for Worldwide adoption SHOW



**Grant Agreement Number: 875530** 

**Decision for Corrective Action** 

CORRECTIVE ACTION DECISION	Number:	
Title:	Date:	
SECTION 1: Description of issue		
Relevant WP / Activity:		
SECTION 2: Reasoning / Cause		
SECTION 3: Immediate corrective action	to he taken	
OLOTION 3. Inimediate corrective action	o be taken	
To be implemented by Date		

SECTION 4: Follow Up Action and Effectiveness Monitor
List of Changes to be made:
1.
2.
3.
4.
5.
8.
The Corrective/Preventive Action has been completed and has/has not effectively cured the problem.
Further action has been requested on Corrective Action Request No